



REPORT

on the October 27, 2014

By-elections in:

Calgary-Elbow Calgary-Foothills Calgary-West Edmonton-Whitemud





chief electoral office

Suite 100 11510 Kingsway NW Edmonton, Alberta Canada T5G 2Y5

Tel 780.427.7191 Fax | 780.422.2900

info@elections.ab.ca

March 2015

Mr. Matt Jeneroux, Chair Standing Committee on Legislative Offices 308 Legislature Annex 9718 - 107 Street Edmonton, AB T5K 1E4

Dear Mr. Jeneroux:

I have the privilege to submit the Report of the Chief Electoral Officer concerning by-elections held on October 27, 2014 in the electoral divisions of:

- Calgary-Elbow;
- Calgary-Foothills;
- Calgary-West; and
- Edmonton-Whitemud.

This Report is submitted pursuant to the provisions of section 4(6) of the *Election Act*.

Should you require additional information on any aspect of this Report, I would be pleased to respond.

Sincerely,

Glen Resler

Chief Electoral Officer

TABLE OF CONTENTS

Introduction	1
Key Dates	1
Appointment of Returning Officers	2
Legislative Amendments Implemented during the By-Elections	2
New Initiatives	3
The By-Elections	4
Candidate Registration and Nomination	4
Advance Polls	4
Automated Vote Tabulators and Voter Assist Terminals	5
Mobile Polls	5
Special Ballot Polls	6
Polling Day	6
Post Polling Day	6
Financial Disclosure	7
Overview of Results and Statistics	8
Summary of Results by Electoral Division	8
Candidate Summary of Results	9
Comparative Statistics – By-Elections 1979-2014	9
Age and Gender Statistics	10
Summary of Results by Poll	12
Calgary-Elbow	13
Calgary-Foothills	22
Calgary-West	31
Edmonton-Whitemud	39
Financial Summary	49
Recommendations for Amendments to the <i>Election Act</i>	50
Test of New Equipment and Procedures	50
Comprehensive Review of Electoral Legislation	50

INTRODUCTION

Four vacancies were created in the Legislative Assembly with the resignations of the following Members:

Electoral Division	Member	Date
Calgary-Elbow	Alison Redford, Q.C.	August 6, 2014
Calgary-Foothills	Len Webber	September 28, 2014
Calgary-West	Ken Hughes	September 26, 2014
Edmonton-Whitemud	David Hancock, Q.C.	September 25, 2014

In accordance with sections 39 and 40 of the *Election Act* (the Act), by order of the Lieutenant Governor in Council, Writs of Election were issued by the Chief Electoral Officer on September 29, 2014, and transmitted to the Returning Officers in each of the four electoral divisions with a vacancy. The Writs of Election indicated an election date of Monday, October 27, 2014, in all four electoral divisions.

The electoral division boundaries described in the *Electoral Divisions Act* (in force on March 26, 2012) were used during the by-elections.

KEY DATES

Monday, September 29, 2014	Writs of Election issued and transmitted to returning officers in the four electoral divisions
Saturday, October 4, 2014	Revisions commenced allowing electors to have their names added to the List of Electors
Wednesday, October 8, 2014	"Notice of Election" cards mailed to every address
Thursday, October 9, 2014	Candidate nominations closed (2:00 PM)
Tuesday, October 14, 2014	"Where to Vote" cards mailed to every elector and address
Saturday, October 18, 2014	Revisions to the Lists of Electors closed (4:00 PM)
Wednesday, October 22, 2014 – Saturday, October 25, 2014	Four days of Advance Poll voting
Monday, October 27, 2014	Polling day
Thursday, November 6, 2014	Announcement of the official results
Saturday, December 27, 2014	Campaign period ends
Friday, February 27, 2015	Candidate campaign period financial statement filing deadline
Monday, April 27, 2015	Party campaign period financial statement filing deadline

APPOINTMENT OF RETURNING OFFICERS

The Chief Electoral Officer appointed the following Returning Officers for the four by-elections, pursuant to Section 9(1.1) of the Act:

Electoral Division	Returning Officer	Date
Calgary-Elbow	Elizabeth Evans	August 18, 2014
Calgary-Foothills	Merilyn O'Bryan	August 18, 2014
Calgary-West	Curtis Lawson	September 17, 2014
Edmonton-Whitemud	Barbara Willman	September 10, 2014

LEGISLATIVE AMENDMENTS IMPLEMENTED DURING THE BY-ELECTIONS

Legislative amendments consequential to the *Election Accountability Amendment Act, 2012* which received Royal Assent on December 10, 2012 were implemented in the by-elections. Highlights of the *Election Act* changes are listed below.

- Students studying away from home, within Alberta, were permitted to choose the
 place they reside for their studies as their ordinary place of residence for voting purposes
 (section 1(2.2))
- Nomination day was changed from the 14th to the 10th day after writ (section 39(c))
- Electors were permitted to inspect nomination papers filed by candidates in their electoral division on application to the Returning Officer (section 59(5))
- Persons aged sixteen or seventeen were permitted to be appointed as poll clerks (section 73(1.1))
- Returning Officers were permitted to appoint information officers at each polling place to assist electors and maintain peace and order (Sections 1(i) and 75.1)
- Scrutineers were no longer required to reside in the electoral division in which they
 were appointed; scrutineers were required to comply with a code of conduct established by
 the Chief Electoral Officer (section 79)
- Where an elector was unable to access the polling place due to a physical incapacity, the poll clerk and other election officer(s) were authorized to bring the ballot box to some other place on the polling place site. (section 96(1.1))
- The number of days for the Advance Poll was increased from three days to four (section 98(3))
- Political parties, constituency associations and candidates were required to comply with extended advertising rules and new guidelines established by the Chief Electoral Officer (section 134)

 Persons or organizations which conducted election surveys during the election period were required to comply with new rules and new guidelines established by the Chief Electoral Officer (section 135.11)

NEW INITIATIVES

The Chief Electoral Officer introduced several new initiatives in the by-elections to improve services and to assist Returning Officers in the performance of their duties.

- In accordance with section 4.1 of the *Election Act*, automated vote tabulators were introduced at the Advance Polls to allow for faster, more accurate and detailed reporting of Advance Poll voting results.
- In accordance with section 4.1 of the *Election Act*, voter assist terminals were introduced at the Advance Polls to provide disabled electors with an accessible, independent voting option.
- Vote tabulator operators were hired to operate and maintain vote tabulators at the Advance Polls.
- Poll clerks were provided election training.
- Trainer positions were appointed to assist Returning Officers in the scheduling and training of all Advance Poll and Polling Day election officers.
- Online training resources were created by Elections Alberta and provided to election officers to assist in teaching the proper method of completing Polling Day forms and documentation.
- "Where to Vote" cards were mailed to every elector on the Register of Electors and to every residential address that had no electors on the Register, in each of the four electoral divisions.
- Barcodes containing elector identification numbers were printed on "Where to Vote" cards that
 were mailed to electors on the Register of Electors, and in the poll books, allowing for the
 collection of statistical and demographic information on voter participation.
- Site monitor personnel were provided upon request at polling places located in schools for added safety and security.

THE BY-ELECTIONS

CANDIDATE REGISTRATION AND NOMINATION

In total, 23 candidates registered with the Chief Electoral Officer in accordance with section 9 of the *Election Finances and Contributions Disclosure Act* and all 23 registered candidates filed candidate nomination papers in accordance with section 61 of the *Election Act*, as follows:

Electoral Division	Number of Candidates
Calgary-Elbow	five (5)
Calgary-Foothills	seven (7)
Calgary-West	five (5)
Edmonton-Whitemud	six (6)

A listing by political party affiliation follows, showing the number of candidates that registered, filed nomination papers and filed financial statements.

Political Party Affiliation	Number of Candidates Registered	Number of Candidates Nominated	Number of Candidates that Filed Financial Statements
Alberta Liberal Party	4	4	4
Alberta New Democratic Party	4	4	4
Alberta Party	4	4	4
Green Party of Alberta	2	2	2
Progressive Conservative Association of Alberta	4	4	4
Wildrose Alliance Party	4	4	4
Independent	1	1	1

ADVANCE POLLS

By legislation, Advance Polls were held in each of the four electoral divisions from Wednesday October 22 to Saturday October 25 from 9:00 am to 8:00 pm daily. Only one of the four electoral divisions held the Advance Polls in the returning offices. Each of the four electoral divisions provided a single Advance Poll location with up to four polling stations to process electors within each location.

Automated vote tabulators were installed at each Advance Poll location to record votes and store ballots. Voter assist terminals were also provided in each electoral division.

Forty-nine election officers were recruited, hired and trained for Advance Polls. Each location had a supervisory deputy returning officer, registration officer, information officer, vote tabulator operator and one deputy returning officer and one poll clerk for each polling station.

A total of 9,701 valid ballots were cast at the Advance Polls over four (4) days, representing 19.57% of all valid ballots cast in the by-elections.

Electoral Division	Number of Valid Ballots All Polls	Number of Valid Ballots Advance Polls Only	Advance Poll Ballots Cast Percentage
Calgary-Elbow	12,670	1,164	9.19%
Calgary-Foothills	11,842	2,968	25.06%
Calgary-West	10,894	2,452	22.51%
Edmonton-Whitemud	14,163	3,117	22.01%
Total	49,569	9,701	19.57%

Automated Vote Tabulators and Voter Assist Terminals

The use of automated vote tabulators for the Advance Polls provided fast and accurate voting results which were released to the public shortly after the close of polls on Polling Day. For the first time, poll by poll results were produced from the Advance Polls. In addition, Advance Poll staff could be re-allocated by the Returning Officer as election officers on Polling Day.

Voter assist terminals provided a private, accessible and independent voting option, giving electors the ability to mark their ballot using a braille-coded keypad, a touch screen, pressure sensitive paddles or a "sip and puff" method.

The introduction of automated vote tabulators and voter assist terminals at the by-elections was highly successful. The tabulators and terminals performed flawlessly throughout the four days of Advance Poll voting. The vendor provided excellent service and support to Elections Alberta and election officers throughout the by-election preparation and Advance Poll election delivery phases of the by-elections.

Stakeholders, including registered political parties and media, were invited to demonstrations on the use of the tabulators and terminals prior to their implementation. Positive feedback was received on their use and deployment during the by-elections. The CNIB provided their endorsement for deployment in future provincial general elections.

MOBILE POLLS

By legislation, mobile polls were held on Polling Day October 27, 2014 in treatment centres and supportive living facilities with ten or more resident inpatients or electors, where consultation with facility staff determine the service to be appropriate.

A deputy returning officer and a poll clerk, along with a facility representative, set up a stationary poll in a fixed location, went bed to bed, or both, depending on the situation.

Nine mobile polls were held in 17 facilities across the four electoral divisions on Polling Day. A total of 798 valid ballots were cast at mobile polls.

SPECIAL BALLOT POLLS

Special ballot polls were held at returning offices in each of the four electoral divisions throughout the election period, to facilitate voting for electors who were not able to vote at the Advance Poll or on Polling Day. Special ballots may be mailed out as requested by the elector or may be completed in the returning office. A total of 580 valid special ballots were cast.

POLLING DAY

Polling Day was held on Monday, October 27, 2014. There were 313 polling stations in 50 polling locations across the four electoral divisions. Eight hundred and fifty four election officers were recruited, hired and trained. Fifteen of these positions were site monitors that were requested by the schools rented as polling locations. All 50 polling locations opened on time at 9:00 am.

On Polling Day, a total of 2,742 electors registered to vote by completing a Declaration of Elector at the time of voting. Polling Day registrations are a good measure of the quality of the List of Electors compiled for use by election officers and political participants. Based on the number of names on the list after declarations were added, only 2.06% of electors were added when compared to the Polling Day list.

There were 49,676 ballots cast in the by-elections. Over 94% of those who voted in the by-elections were already registered at their current address.

Voter turnout is traditionally low in by-elections and this time was no exception. An average of 37.28% of eligible electors cast their ballots during the four by-elections as follows:

Electoral Division	Voter Turnout
Calgary-Elbow	37.16%
Calgary-Foothills	36.27%
Calgary-West	35.73%
Edmonton-Whitemud	39.65%

POST POLLING DAY

The Returning Officer announced the official results on November 6, 2014. The following candidates were declared duly elected:

Elected Candidate	Electoral Division
Mr. Gordon Dirks	Calgary-Elbow
Mr. Jim Prentice	Calgary-Foothills
Mr. Mike Ellis	Calgary-West
Mr. Stephen Mandel	Edmonton-Whitemud

All four successful candidates represented the Progressive Conservative Association of Alberta party.

Official documents including the Writ of Election and the Returning Officers' Certificate and Return certifying each candidate's election were returned to the Chief Electoral Officer. The by-election results were published in the November 29, 2014 issue of the Alberta Gazette.

No application was made to the Courts for a judicial recount pursuant to sections 144 or 148 of the Act.

All registered candidates met the statutory filing deadline of February 27, 2015, therefore all nomination deposits of \$500 were refunded to each of the candidates' campaigns.

The total cost of the four by-elections was \$1,102,243. A cost summary is included on page 49 of this Report.

FINANCIAL DISCLOSURE

Registered by-election candidates were required to file Campaign Period Financial Statements with Elections Alberta by February 27, 2015. Disclosure of the candidates' election expenses are available on our website (www.elections.ab.ca) in accordance with section 4(1)(d) of the *Election Finances and Contributions Disclosure Act (EFCDA)*.

Registered political parties that participated in the by-elections must file audited financial statements by April 27, 2015. These statements will list funds received, campaign expenditures and transfer of funds and/or materials.

In accordance with section 11 of the EFCDA, all financial statements will be available for inspection in the public files maintained by this Office and will be posted in summary form on the Elections Alberta website.

OVERVIEW OF RESULTS AND STATISTICS

SUMMARY OF RESULTS BY ELECTORAL DIVISION

Electoral Division	Candidate	Political Party Affiliation	Valid Votes Received	Percentage of Votes Received	Names on List of Electors	Percentage of Voter Turnout
Calgary-Elbow	Gordon Dirks Greg Clark John Fletcher Susan Wright Stephanie McLean	PC AP WRP LIB NDP	4,209 3,406 3,061 1,523 471	33.22% 26.88% 24.16% 12.02% 3.72%		
			12,670	100%	34,163	37.16%
Calgary-Foothills	Jim Prentice Kathy MacDonald Robert Prcic Jennifer Burgess Polly Knowlton Cockett Michelle Glavine Dave Woody Phillips	PC WRP LIB NDP GPA AP IND	6,912 3,545 458 444 248 212 23	58.37% 29.94% 3.87% 3.75% 2.09% 1.79% 0.19%		
			11,842	100%	32,743	36.27%
Calgary-West	Mike Ellis Sheila Taylor David Khan Brian Malkinson Troy Millington	PC WRP LIB NDP AP	4,836 4,530 927 337 264	44.39% 41.58% 8.51% 3.09% 2.42%		
			10,894	100%	30,541	35.73%
Edmonton-Whitemud	Stephen Mandel Bob Turner Tim Grover Donna Wilson William Munsey René Malenfant	PC NDP WRP LIB AP GPA	6,003 3,150 2,680 2,033 202 95	42.39% 22.24% 18.92% 14.35% 1.43% 0.67%		
			14,163	100%	35,795	39.65%

Note: Percentage of voter turnout includes rejected and declined ballots, in addition to valid ballots cast, as reflected in the poll-by-poll results commencing on page [12]. Names appear in order of number of valid votes received. Names in bold print represent elected candidates. Percentage of votes received may not sum to 100% due to rounding.

Voter turnout is calculated based on the elector count on the post-polling day List of Electors. The lists include the number of names on the List of Electors, with the additions of elector information from the revision period, online registrations, and polling day declarations.

Political Party Affiliation Abbreviations:

LIB: Alberta Liberal Party PC: Progressive Conservative Association

NDP: Alberta New Democratic Party of Alberta

AP: Alberta Party WRP: Wildrose Alliance Party

GPA: Green Party of Alberta IND: Independent

CANDIDATE SUMMARY OF RESULTS

	Candi	idates	Votes	Percentage
Political Party Affiliation	Nominated	Elected	Received	of Vote
Alberta Liberal Party	4	0	4,941	9.97%
Alberta New Democratic Party	4	0	4,402	8.88%
Alberta Party	4	0	4,084	8.24%
Green Party of Alberta	2	0	343	0.69%
Progressive Conservative Association of Alberta	4	4	21,960	44.30%
Wildrose Alliance Party	4	0	13,816	27.87%
Independent Candidate(s)	1	0	23	0.05%
TOTAL	23	4	49,569	100%

COMPARATIVE STATISTICS - BY-ELECTIONS 1979-2014

By-Election Date	Electoral Division	Valid Ballots	Rejected Ballots	Declined Ballots	Ballots Cast	Names on List	Voter
•			23	2			Turnout
October 27, 2014	Calgary-Elbow	12,670			12,695	34,163	37.16%
	Calgary-Foothills	11,842	14	19	11,875	32,743	36.27%
	Calgary-West	10,894	17	1	10,912	30,541	35.73%
	Edmonton-Whitemud	14,163	14	17	14,194	35,795	39.65%
September 14, 2009	Calgary-Glenmore	10,991	29	1	11,021	28,164	39.13%
June 12, 2007	Calgary-Elbow	10,538	13	3	10,554	30,538	34.56%
	Drumheller-Stettler	7,251	14	2	7,267	22,509	32.28%
April 8, 2002	Wainwright	6,552	12	0	6,564	19,563	33.55%
September 25, 2000	Red Deer-North	4,150	5	2	4,157	20,409	20.37%
June 12, 2000	Edmonton-Highlands	8,237	27	1	8,265	19,714	41.92%
June 17, 1998	Edmonton-McClung	9,406	10	0	9,416	23,094	40.77%
May 21, 1996	Redwater	8,680	18	2	8,700	19,130	45.48%
April 20, 1995	Calgary-McCall	5,720	17	2	5,739	20,514	27.98%
October 26, 1992	Three Hills	10,337	34	-	10,371	17,736	58.47%
July 21, 1992	Calgary-Buffalo	8,602	47	-	8,649	26,029	33.23%
March 5, 1992	Little Bow	5,585	18	-	5,603	9,158	61.18%
December 17, 1990	Edmonton-Strathcona	9,339	24	-	9,363	19,252	48.63%
May 9, 1989	Stettler	7,789	15	-	7,804	11,618	67.17%
November 23, 1987	Chinook	5,441	9	-	5,450	10,149	53.70%
December 11, 1985	Edmonton-Whitemud	9,900	10	-	9,910	30,082	32.94%
February 21, 1985	Spirit River-Fairview	6,839	11	-	6,850	10,545	64.96%
February 17, 1982	Olds-Didsbury	9,523	10	-	9,533	13,798	69.09%
November 21, 1979	Barrhead	6,342	29	-	6,371	11,409	55.84%

Note: Declined ballots were not tracked or reported until 1995 for by-elections. Declined ballots were first reported in Alberta for the 1993 General Election.

AGE AND GENDER STATISTICS

Poll books contained barcodes of each elector's unique identifier to enable the tracking of statistics on voter age and gender and allows for statistical comparisons between voters and registered electors. Age and gender statistics are complete for by-election voters, but there is a gap among registered electors as this information is not currently mandatory. Less than 1% of registered electors in the four by-election electoral divisions are of unknown age and just over 1% are of unknown gender.

Table 1-1 below shows the distribution of those who voted by age group and electoral division. Table 1-2 shows the distribution of registered electors (electors that are pre-registered to vote) by age group and electoral division.

Table 1-1Distribution of Voters by Age Group 2014 Provincial By-Election

		% of Voters											
Age Group	Total	Calgary-Elbow	Calgary-Foothills	Calgary-West	Edmonton-Whitemud								
18-24	4.78%	3.41%	5.58%	4.60%	5.45%								
25-34	8.26%	9.91%	8.25%	5.74%	8.76%								
35-44	15.34%	15.64%	14.57%	15.18%	15.81%								
45-54	22.79%	20.47%	25.20%	25.14%	21.06%								
55-64	24.11%	23.37%	26.49%	23.92%	22.99%								
65+	24.73%	27.21%	19.91%	25.42%	25.92%								

Table 1-2Distribution of Registered Electors by Age Group (as of January 23, 2015)

			% of Registere	d Electors	
Age Group	Total	Calgary-Elbow	Calgary-Foothills	Calgary-West	Edmonton-Whitemud
18-24	7.56%	6.36%	8.38%	7.48%	7.97%
25-34	16.93%	20.00%	16.98%	13.03%	17.33%
35-44	19.12%	19.20%	18.04%	20.09%	19.22%
45-54	21.28%	18.55%	22.86%	24.41%	19.70%
55-64	18.33%	17.42%	19.72%	18.30%	17.94%
65+	16.63%	18.40%	13.80%	16.62%	17.56%
unknown	0.15%	0.07%	0.22%	0.07%	0.28%

Looking at Table 1-1, the proportion of those who voted increased with age. The 18-24 age group made up less than 5% of the total number of electors while the over 65 age group made up almost 25%. Looking at registered electors in Table 1-2, the proportion increases until age 54, then decreases. Young voter participation (18-24 age group) was lowest in Calgary-Elbow at 3.41% and highest in Calgary-Foothills at 5.58%.

Table 1-3 below shows the distribution of those who voted by gender in each electoral division. Table 1-4 shows the distribution of registered electors by gender and electoral divisions.

Table 1-3Voting Participation Percentage by Gender, 2014 Provincial By-Election

		% of Voters											
Gender	Total	Calgary-Elbow	Calgary-Foothills	Calgary-West	Edmonton-Whitemud								
Male	48.48%	47.70%	50.39%	48.13%	47.88%								
Female	51.52%	52.30%	49.61%	51.87%	52.12%								

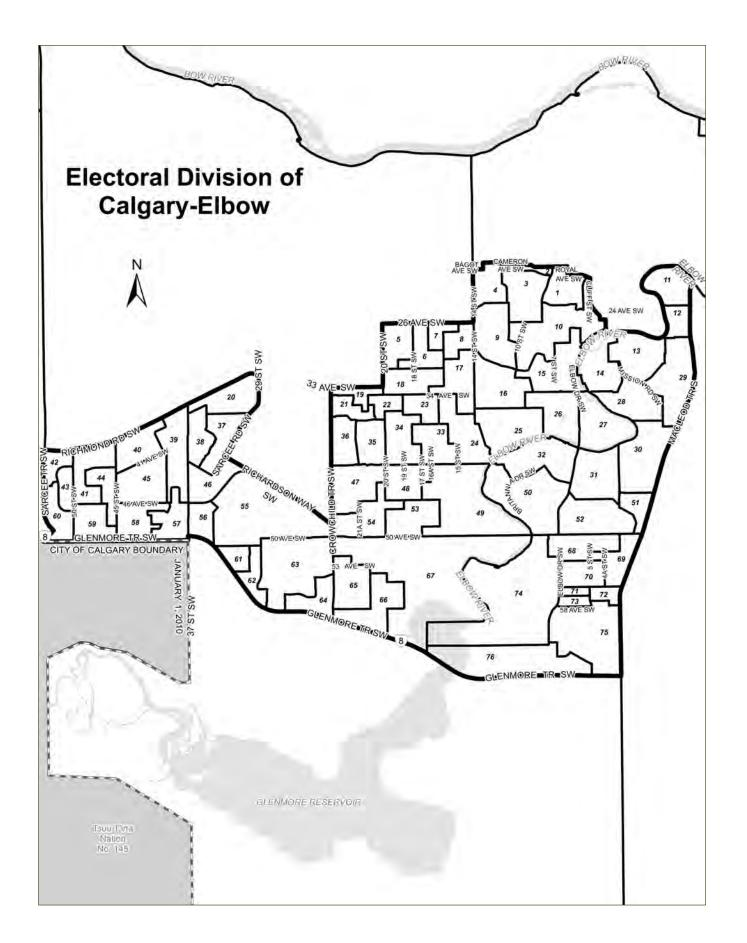
Table 1-4Distribution of Registered Electors by Gender (as of January 23, 2015)

		% of Registered Electors											
Gender	Total	Calgary-Elbow	Calgary-Foothills	Calgary-West	Edmonton-Whitemud								
Male	48.12%	47.73%	48.94%	47.82%	48.00%								
Female	50.83%	51.40%	49.59%	51.35%	50.99%								
Unknown	1.05%	0.87%	1.47%	0.83%	1.01%								

Looking at Tables 1-3 and 1-4, the gender breakdown is nearly 50% female, 50% male among both those who voted and those electors listed on the provincial register of electors. In three of the four electoral divisions a slightly higher percentage of women voted (between 3.74% and 4.6% higher). In Calgary-Foothills 0.78% more men voted.

SUMMARY OF RESULTS BY POLL

Calgary-Elbow
Calgary-Foothills
Calgary-West
Edmonton-Whitemud



SUMMARY OF RESULTS BY POLL - CALGARY-ELBOW

Poll	Туре	Names on List	A GREG CLARK	3 GORDON DIRKS	AN JOHN FLETCHER	STEPHANIE MCLEAN	SUSAN WRIGHT	V	S	D	R	Voter Turnout (%)
Total	Vote Coun	34,163 t %	3,406 27%	4,209 33%	3,061 24%	471 4%	1,523 12%	12,670	22	2	23	37.16
1 – MOUNT ROYAL ESTATE	Total	476	29	40	33	6	23	131				27.52
	Regular		27	34	28	6	21	116	1	0	0	
	Advance		2	6	5	0	2	15				
2 – LOWER MOUNT ROYAL	Total	297	14	2	12	3	13	44				14.81
	Regular		11	2	11	3	12	39	0	0	0	
	Advance		3	0	1	0	1	5				
3 – MOUNT ROYAL STATION	Total	394	31	60	48	3	16	158				40.10
	Regular		28	52	41	3	15	139	0	0	0	
	Advance		3	8	7	0	1	19				
4 – COLBOURNE	Total	458	21	35	34	0	32	122				26.86
	Regular		20	28	28	0	23	99	0	0	1	
	Advance		1	7	6	0	9	23				
5 – SOUTH CALGARY NW	Total	493	61	39	27	7	22	156				31.64
	Regular		54	36	22	7	17	136	0	0	0	
	Advance		7	3	5	0	5	20				
6 – SOUTH CALGARY	Total	450	25	36	25	6	18	110				24.44
	Regular		22	34	21	6	16	99	0	0	0	
	Advance		3	2	4	0	2	11				
7 – SOUTH CALGARY N	Total	459	19	12	18	5	15	69				15.03
	Regular		17	10	13	5	15	60	0	0	0	
	Advance		2	2	5	0	0	9				
8 – SOUTH CALGARY NE	Total	406	41	13	14	6	14	88				21.67
	Regular		32	12	11	4	14	73	0	0	0	
	Advance		9	1	3	2	0	15				
9 – SOUTH MOUNT ROYAL	Total	440	50	83	51	3	18	205				46.59
	Regular		45	70	38	3	18	174	0	0	0	
	Advance		5	13	13	0	0	31				
10 - UPPER MOUNT ROYAL	Total	476	44	87	54	0	21	206				43.28
	Regular		38	77	36	0	12	163	0	0	0	
	Advance		6	10	18	0	9	43				

 $V = Valid \ Ballots$ $S = Spoiled \ Ballots$ $D = Declined \ Ballots$ $R = Rejected \ Ballots$

Poll	Туре	Names on List	A GREG CLARK	3 GORDON DIRKS	AL JOHN FLETCHER	STEPHANIE MCLEAN	SUSAN WRIGHT	V	S	D	R	Voter Turnout (%)
11 – LINDSAY PARK	Total	375	28	47	17	3	13	108				28.80
	Regular		18	25	10	1	6	60	0	0	0	
	Advance		10	22	7	2	7	48				
12 – ERLTON NORTH	Total	400	33	25	20	4	12	94				23.50
	Regular		24	12	14	3	9	62	1	0	0	
	Advance		9	13	6	1	3	32				
13 – ROXBORO PARK	Total	388	80	79	35	1	13	208				53.61
	Regular		64	66	30	1	10	171	0	0	0	
	Advance		16	13	5	0	3	37				
14 – RIDEAU PARK	Total	442	55	66	47	1	18	187				42.31
	Regular		50	52	43	0	14	159	0	0	0	
	Advance		5	14	4	1	4	28				
15 — ELBOW PARK N	Total	485	72	96	41	1	31	241				49.69
	Regular		67	83	36	1	31	218	2	0	0	
	Advance		5	13	5	0	0	23				
16 – ELBOW PARK NW	Total	491	59	110	35	4	40	248				50.51
	Regular		54	94	31	3	33	215	1	0	0	
	Advance		5	16	4	1	7	33				
17 – SOUTH CALGARY E	Total	511	48	35	22	5	23	133				26.03
	Regular		44	31	18	5	22	120	0	0	0	
	Advance		4	4	4	0	1	13				
18 – SOUTH CALGARY WEST		518	52	42	45	13	21	173				33.40
	Regular		48	36	41	12	17	154	0	0	0	
	Advance		4	6	4	1	4	19				
19 — MARDA LOOP	Total	413	23	27	10	11	17	88				21.31
	Regular		21	23	10	8	15	77	0	0	0	
	Advance		2	4	0	3	2	11				
20 – RICHMOND PARK W	Total	479	50	57	57	15	28	207				43.22
	Regular		50	55	56	15	28	204	3	0	0	
	Advance		0	2	1	0	0	3				
21 – GARRISON WOODS N	Total	464	23	37	25	0	15	100	_			21.55
	Regular		20	29	24	0	13	86	0	0	0	
	Advance		3	8	1	0	2	14				

Poll	Туре	Names on List	A GREG CLARK	3 GORDON DIRKS	ALM FLETCHER	G STEPHANIE MCLEAN	SUSAN WRIGHT	V	S	D	R	Voter Turnout (%)
22 – MARDA LOOP EAST	Total	452	46	17	19	2	16	100				22.35
	Regular		44	15	16	2	15	92	1	1	0	
	Advance		2	2	3	0	1	8				
23 – ALTADORE NORTH	Total	444	38	27	25	4	19	113				25.45
	Regular		36	22	25	4	16	103	1	0	0	
	Advance		2	5	0	0	3	10				
24 – ALTADORE NE	Total	500	48	55	34	6	26	169				34.00
	Regular		48	53	30	5	23	159	1	0	1	
	Advance		0	2	4	1	3	10				
25 – ELBOW PARK W	Total	455	58	78	64	2	17	219				48.13
	Regular		56	68	56	2	15	197	0	0	0	
	Advance		2	10	8	0	2	22				
26 – ELBOW PARK	Total	449	103	80	33	2	24	242				54.12
	Regular		93	76	28	2	22	221	0	0	1	
07 F1 P 0111 P 1 P 1 P 1	Advance	•••	10	4	5	0	2	21				50.00
27 – ELBOW PARK E	Total	422	139	78	16	1	12	246	•	•	•	58.29
	Regular		110	68	12	1	11	202	0	0	0	
OO DADIMINI	Advance	450	29	10	4	0	1	44				40.70
28 – PARKHILL	Total	450	51	60	49	8	29	197	0	^	^	43.78
	Regular		45	47	38	6	27	163	0	0	0	
20 EDITON C	Advance	E1E	6 40	13	11	2	2 35	34				24.00
29 – ERLTON S	Total	515	40 36	33 25	17 15	1	35 31	126 108	1	1	٥	24.66
	Regular Advance		30 4	25 8	2	1 0	4	108	1	1	U	
30 – STANLEY PARK	Total	404	39	37	20	3	14	113				27.97
30 - STAINLET FARK	Regular	404	33	32	17	3	12	97	0	0	0	27.97
	Advance		6	5	3	0	2	16	U	U	U	
31 – ELBOYA N	Total	402	67	57	46	4	18	192				47.76
OI EEDOIMIN	Regular	704	58	52	44	4	16	174	0	0	0	π1.1U
	Advance		9	5	2	0	2	18	U	J	J	
32 – RIVERDALE	Total	425	41	110	34	2	13	200				47.06
on the total of th	Regular	120	38	92	23	2	5	160	0	0	0	17.00
	Advance		3	18	11	0	8	40		-		

Poll	Туре	Names on List	A GREG CLARK	3 GORDON DIRKS	AJOHN FLETCHER	STEPHANIE MCLEAN	SUSAN WRIGHT	V	S	D	R	Voter Turnout (%)
33 – ALTADORE E	Total	501	77	46	43	2	16	184				36.73
	Regular		72	42	35	2	16	167	0	0	0	
	Advance		5	4	8	0	0	17				
34 – ALTADORE	Total	560	81	72	42	13	22	230				41.07
	Regular		79	68	34	10	18	209	2	0	0	
	Advance		2	4	8	3	4	21				
35 – GARRISON WOODS E	Total	509	83	79	57	11	21	251				49.31
	Regular		76	73	52	11	18	230	0	0	0	
	Advance		7	6	5	0	3	21				
36 – GARRISON WOODS	Total	514	59	52	38	4	24	177				34.44
	Regular		56	47	36	4	19	162	0	0	0	
	Advance		3	5	2	0	5	15				
37 — RUTLAND PARK	Total	512	30	34	74	25	15	178				34.96
	Regular		29	34	73	25	15	176	0	0	1	
	Advance		1	0	1	0	0	2				
38 – RUTLAND PARK W	Total	497	50	51	54	25	12	192				38.63
	Regular		50	50	46	23	12	181	0	0	0	
	Advance		0	1	8	2	0	11				
39 — GLOUCESTER	Total	503	63	63	46	17	24	213				42.35
	Regular		58	60	44	16	22	200	2	0	0	
	Advance		5	3	2	1	2	13				
40 – GAINSBOROUGH	Total	458	63	80	62	7	19	231				50.44
	Regular		62	79	62	7	19	229	0	0	0	
	Advance		1	1	0	0	0	2				
41 — GLAMORGAN	Total	480	24	41	49	13	17	144				30.00
	Regular		24	40	45	13	16	138	0	0	0	
	Advance		0	1	4	0	1	6				
42 – GLAMORGAN NW	Total	395	5	14	12	7	12	50				12.66
	Regular		5	14	10	7	12	48	0	0	0	
	Advance		0	0	2	0	0	2				
43 — GLAMORGAN W	Total	432	18	39	32	10	14	113	_		_	26.16
	Regular		18	34	31	10	14	107	0	0	0	
	Advance		0	5	1	0	0	6				

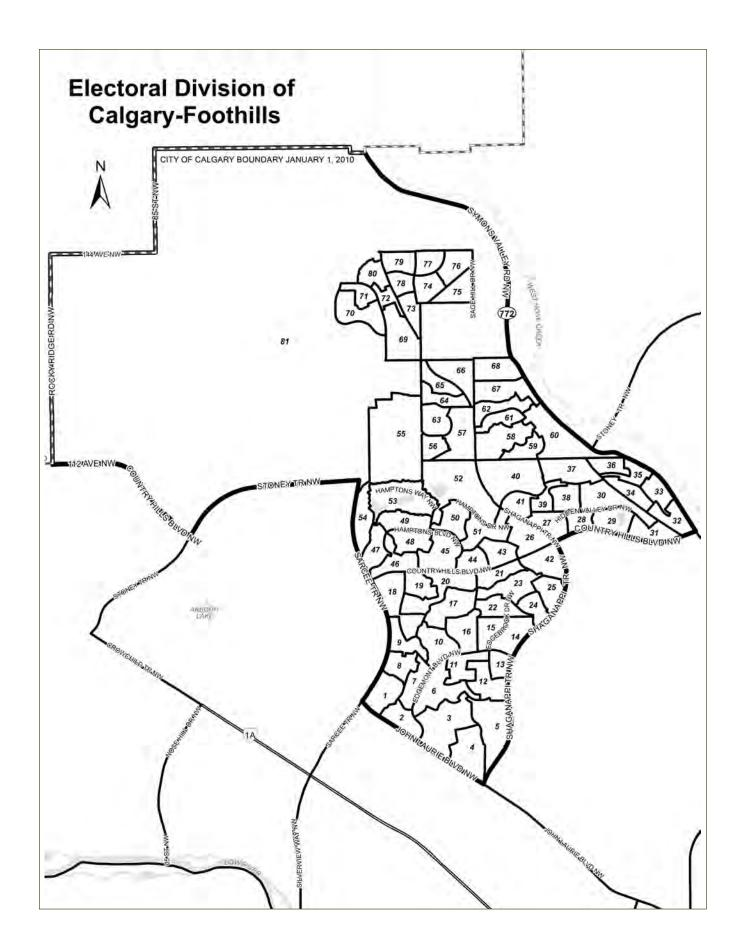
Poll	Туре	Names on List	A GREG CLARK	3 GORDON DIRKS	ALM FLETCHER	STEPHANIE MCLEAN	SUSAN WRIGHT	V	S	D	R	Voter Turnout (%)
44 – GLAMORGAN E	Total	418	48	36	68	14	23	189				45.22
	Regular		47	34	65	14	23	183	0	0	0	
	Advance		1	2	3	0	0	6				
45 — GRAFTON PARK	Total	480	78	84	83	13	26	284				59.17
	Regular		77	81	79	13	24	274	1	0	0	
	Advance		1	3	4	0	2	10				
46 – RUTLAND PARK S	Total	453	13	23	19	6	15	76				16.78
	Regular		13	21	18	6	14	72	0	0	0	
	Advance		0	2	1	0	1	4				
47 — FLANDERS	Total	416	96	50	21	6	18	191				45.91
	Regular		89	43	21	4	18	175	2	0	0	
	Advance		7	7	0	2	0	16				
48 – ALTADORE S	Total	515	41	75	49	1	20	186				36.12
	Regular		37	70	46	1	20	174	0	0	0	
	Advance		4	5	3	0	0	12				
49 – ALTADORE SE	Total	563	62	86	61	9	41	259				46.00
	Regular		60	79	58	9	39	245	0	0	0	
	Advance		2	7	3	0	2	14				
50 — BRITANNIA	Total	465	55	95	49	1	17	217				46.88
	Regular		52	83	45	1	16	197	0	0	1	
	Advance		3	12	4	0	1	20				
51 – STANLEY PARK S	Total	378	8	28	26	3	13	78				20.63
	Regular		8	26	24	2	10	70	0	0	0	
50 5150/40	Advance		0	2	2	1	3	8				10.00
52 – ELBOYA S	Total	417	67	54	53	4	26	204				48.92
	Regular		67	53	53	4	26	203	0	0	0	
	Advance		0	1	0	0	0	1				
53 – ALTADORE SW	Total	532	87	60	42	5	22	216	_	•	•	40.60
	Regular		80	49	40	5	22	196	0	0	0	
TA OADDIOON WOODS	Advance	47.4	7	11	2	0	0	20				25.02
54 – GARRISON WOODS S	Total	474	89	32	33	3	13	170	_	0	0	35.86
	Regular		75	30	32	2	11	150	0	0	0	
	Advance		14	2	1	1	2	20				

Poll	Туре	Names on List	A GREG CLARK	3 GORDON DIRKS	ALM FLETCHER	STEPHANIE MCLEAN	SUSAN WRIGHT	V	S	D	R	Voter Turnout (%)
55 – MOUNT ROYAL	Total	76	11	6	4	8	16	45				59.21
UNIVERSITY	Regular		11	6	4	8	16	45	0	0	0	
	Advance		0	0	0	0	0	0				
56 – LINCOLN PARK N	Total	379	17	36	13	3	14	83				22.16
	Regular		17	36	13	2	14	82	0	0	1	
	Advance		0	0	0	1	0	1				
57 — GREENWOOD	Total	433	29	35	35	5	18	122				28.64
	Regular		26	33	35	5	17	116	0	0	2	
	Advance		3	2	0	0	1	6				
58 — GLAMORGAN SE	Total	439	33	70	65	6	11	185				42.14
	Regular		31	65	60	5	11	172	0	0	0	
	Advance		2	5	5	1	0	13				
59 — GLAMORGAN S	Total	425	15	56	43	8	18	140				32.94
	Regular		14	56	40	8	17	135	0	0	0	
	Advance		1	0	3	0	1	5				
60 – GLAMORGAN SW	Total	426	21	26	51	8	17	123				29.11
	Regular		21	26	49	8	16	120	0	0	1	
04 - 21011122	Advance	070	0	0	2	0	1	3				47.45
61 – RICHARD	Total	379	11	20	17	4	13	65	•			17.15
	Regular		10	19	16	3	13	61	0	0	0	
CO DIQUADO E	Advance	440	1	1	1	1	0	4				15.01
62 – RICHARD E	Total	440	21	23	10	4	12	70	0	^	^	15.91
	Regular		20	23	10	3	12	68	0	0	U	
C2 LINCOLNI DADIK W	Advance Total	EEO	1	0 50	0 44	1	0 11	2 146				26.16
63 – LINCOLN PARK W	Regular	558	41 37	30 49	37	0	11	134	0	0	0	20.10
	Advance		4	1	37 7	0	0	134	U	U	U	
64 – LINCOLN PARK S	Total	416	26	47	40	1	12	126				30.29
O-F LINOULN I AIM O	Regular	710	26	44	39	1	11	121	0	0	0	JU.LJ
	Advance		0	3	1	0	1	5	U	U	U	
65 – LINCOLN PARK	Total	473	50	72	65	9	17	213				45.03
55 EMODERT/MIN	Regular	170	49	67	63	9	17	205	1	0	0	10.00
	Advance		1	5	2	0	0	8	-	J	J	

Poll	Туре	Names on List	A GREG CLARK	3 GORDON DIRKS	AN FLETCHER	STEPHANIE MCLEAN	SUSAN WRIGHT	V	S	D	R	Voter Turnout (%)
66 – LINCOLN PARK E	Total	501	55	68	54	6	20	203				40.52
	Regular		52	64	50	4	19	189	0	0	0	
	Advance		3	4	4	2	1	14				
67 – RESERVOIR N	Total	447	47	56	50	8	9	170				38.26
	Regular		47	54	45	6	9	161	0	0	1	
	Advance		0	2	5	2	0	9				
68 – WINDSOR PARK N	Total	472	44	54	33	9	17	157				33.47
	Regular		41	46	27	9	14	137	0	0	1	
	Advance		3	8	6	0	3	20				
69 – WINDSOR PARK E	Total	363	22	36	31	3	17	109				30.03
	Regular		20	34	28	2	17	101	0	0	0	
	Advance		2	2	3	1	0	8				
70 – WINDSOR PARK	Total	483	58	33	28	6	27	152				31.68
	Regular		55	31	24	6	25	141	0	0	1	
	Advance		3	2	4	0	2	11				
71 – WINDSOR PARK S	Total	480	17	19	31	10	8	85				17.71
	Regular		16	17	27	9	5	74	0	0	0	
	Advance		1	2	4	1	3	11				
72 – CHINOOK E	Total	437	14	19	36	2	18	89				20.37
	Regular		13	19	30	2	17	81	0	0	0	
	Advance		1	0	6	0	1	8				
73 – CHINOOK W	Total	384	6	35	19	8	10	78				20.57
	Regular		4	29	16	7	9	65	0	0	1	
	Advance		2	6	3	1	1	13				
74 – BELAIRE	Total	456	16	106	59	4	16	201				44.08
	Regular		15	88	48	3	14	168	0	0	0	
	Advance		1	18	11	1	2	33				
75 – MEADOWLARK PARK	Total	524	25	58	61	6	26	176				33.59
	Regular		23	51	54	6	24	158	0	0	0	
	Advance		2	7	7	0	2	18				
76 — MAYFAIR	Total	467	32	88	64	1	35	220				47.75
	Regular		29	85	51	1	35	201	0	0	3	
	Advance		3	3	13	0	0	19				

Poll	Туре	Names on List	A GREG CLARK	S GORDON DIRKS	AN JOHN FLETCHER	STEPHANIE MCLEAN	SUSAN WRIGHT	V	S	D	R	Voter Turnout (%)
77 – ADVANCE*	Advance	0	0	1	0	0	0	1	2	0	0	
78 — MOBILE — STAYWELL MANOR & MANOR VILLAGE	Mobile	0	22	104	31	6	23	186	0	0	1	
79 — MOBILE — GLAMORGAN CARE CENTRE, CAREWEST ROYAL PARK, ROYAL PARK RETIREMENT	Mobile	0	10	25	28	3	7	73	0	0	3	
80 – MOBILE – GARRISON GREEN SENIORS COMMUNITY, CAREWES GARRISON GREEN	Mobile T	0	3	43	15	2	12	75	0	0	0	
81 – MOBILE – WESTVIEW LODGE, MAISON, ANTHONIAN COURT	Mobile	0	4	52	18	1	9	84	0	0	2	
82 — MOBILE — BETHANY VILLAGE	Mobile	0	0	31	12	4	9	56	0	0	1	
83 – SPECIAL	Special	0	31	86	64	5	25	211	0	0	0	
Total (Advance)			274	405	312	36	137	1,164				
Total (AII)		34,163	3,406	4,209	3,061	471	1,523	12,670	22	2	23	37.16
	Vote Count	%	27%	33%	24%	4%	12%					

 $^{{}^{\}star}$ Denotes ballots cast by vote tabulator in which the polling subdivision was not specified on the ballot.



SUMMARY OF RESULTS BY POLL - CALGARY-FOOTHILLS

Poll Total	Туре	Names on List 32,743	4DN JENNIFER BURGESS	212	GPA 248	WRP KATHY MACDONALD	CA DAVE WOODY PHILLIPS	ROBERT PRCIC	DO JIM PRENTICE	V 11,842	S 33	D 19	R 14	Voter Turnout (%) 36.27
	Vote Count	t %	4%	2%	2%	30%	0%	4%	58%					
1 – EDGEHILL	Total	418	10	2	9	63	0	10	99	193				46.17
	Regular		9	2	8	39	0	10	65	133	0	0	0	
	Advance		1	0	1	24	0	0	34	60				
2 – EDGEDALE	Total	437	14	4	5	45	0	13	56	137				31.35
	Regular		10	4	4	38	0	6	37	99	1	0	0	
	Advance		4	0	1	7	0	7	19	38				
3 — EDGEMONT ESTATES	Total	450	5	3	7	70	0	9	115	209				46.44
	Regular		5	3	5	62	0	5	89	169	0	0	0	
	Advance		0	0	2	8	0	4	26	40				
4 — EDGEMONT BAY	Total	394	12	3	8	55	0	4	125	207				52.54
	Regular		11	3	8	42	0	4	93	161	0	0	0	
	Advance		1	0	0	13	0	0	32	46				
5 – EDELWEISS	Total	525	7	7	3	68	1	11	142	239				45.52
	Regular		7	7	1	53	1	11	125	205	0	0	0	
	Advance		0	0	2	15	0	0	17	34				
6 – EDENSTONE	Total	514	7	5	2	64	0	12	142	232				45.14
	Regular		6	4	1	52	0	7	99	169	0	0	0	
	Advance		1	1	1	12	0	5	43	63				
7 — EDGEWOOD	Total	436	7	3	0	56	0	9	76	151				34.63
	Regular		3	3	0	39	0	7	52	104	0	0	0	
	Advance		4	0	0	17	0	2	24	47				
8 – EDGELAND	Total	498	5	0	5	53	1	17	127	208				41.77
	Regular		3	0	3	43	1	14	85	149	2	0	0	
	Advance		2	0	2	10	0	3	42	59				
9 — EDGEBYNE	Total	451	13	4	3	62	0	6	102	190				42.13
	Regular		13	3	3	43	0	4	67	133	2	0	0	
	Advance		0	1	0	19	0	2	35	57				

 $V = Valid \ Ballots$ $S = Spoiled \ Ballots$ $D = Declined \ Ballots$ $R = Rejected \ Ballots$

Poll	Туре	Names on List	JENNIFER BURGESS	A MICHELLE GLAVINE	AS POLLY KNOWLTON COCKET	AS KATHY MACDONALD	DAVE WOODY PHILLIPS	ROBERT PRCIC	3 JIM PRENTICE	V	S	D	R	Voter Turnout (%)
10 – EDGEVIEW	Total	435	6	3	3	54	0	9	124	199				46.21
	Regular		6	2	1	41	0	9	84	143	0	0	2	
	Advance		0	1	2	13	0	0	40	56				
11 – EDFORTH	Total	524	11	9	5	86	0	12	130	253				48.28
	Regular		9	7	5	77	0	10	99	207	2	0	0	
	Advance		2	2	0	9	0	2	31	46				
12 – EDCATH	Total	491	8	8	6	79	0	10	119	230				46.84
	Regular		8	7	6	66	0	10	93	190	0	0	0	
	Advance		0	1	0	13	0	0	26	40				
13 – EDENWOLD	Total	512	6	3	5	25	0	10	66	115				22.46
	Regular		6	3	4	24	0	8	54	99	0	0	0	
	Advance		0	0	1	1	0	2	12	16				
14 – EDGEBROOK	Total	521	11	1	6	43	2	15	118	196				37.62
	Regular		11	1	4	30	2	10	87	145	0	0	0	
	Advance		0	0	2	13	0	5	31	51				
15 – EDGEBANK	Total	463	6	1	5	51	0	11	116	190				41.04
	Regular		5	1	5	38	0	11	91	151	0	0	0	
	Advance		1	0	0	13	0	0	25	39				
16 – EDGEVALLEY	Total	468	4	2	3	51	0	6	149	215				45.94
	Regular		4	2	3	37	0	5	108	159	0	0	0	
47 - 50 - 51 - 41 - 51 - 41 - 51 - 41 - 51 - 51	Advance		0	0	0	14	0	1	41	56				50.00
17 – EDGEVALLEY LANDING	Total	417	8	0	7	54	0	6	136	211				50.60
	Regular		5	0	7	41	0	4	83	140	1	0	0	
10 FROFRIDA	Advance	400	3	0	0	13	0	2	53	71				07.07
18 – EDGEBURN	Total	499	11	1	5	56	0	10	102	185	0	0	^	37.07
	Regular		10	1	5	28	0	10	62	116	0	0	0	
10	Advance	401	1	0	0	28	0	0	40	69				40.70
19 – EDGEPARK	Total	481	8	2	7	67	2	11	128	225	1	0	0	46.78
	Regular		5 3	2	3 4	33 34	2	7 4	78 50	130	1	0	0	
20 – EDGERIDGE	Advance Total	615	4	7	5	57	0	11	142	95 226				36.75
ZU — LDUENIDUE	Regular	010	4	5	3	32	0	9	81	134	0	0	0	30.73
	Advance		0	2	2	25	0	2	61	92	U	U	U	
	Auvance		U		Z	23	U	Z	01	JZ				

Poll	Туре	Names on List	JENNIFER BURGESS	A MICHELLE GLAVINE	A POLLY KNOWLTON COCKET	AS KATHY MACDONALD	DAVE WOODY PHILLIPS	ROBERT PRCIC	3 JIM PRENTICE	V	S	D	R	Voter Turnout (%)
21 – EDGERIDGE TERRACE	Total	484	1	6	2	34	0	7	89	139				28.72
	Regular		0	4	2	19	0	3	46	74	1	0	0	
	Advance		1	2	0	15	0	4	43	65				
22 – EDGEVALLEY MEWS	Total	418	18	2	0	42	0	4	124	190				45.45
	Regular		14	1	0	37	0	3	70	125	0	0	0	
	Advance		4	1	0	5	0	1	54	65				
23 – EDGEBROOK COVE	Total	456	7	2	4	47	1	7	82	150				33.11
	Regular		3	2	4	31	1	7	57	105	0	0	1	
	Advance		4	0	0	16	0	0	25	45				
24 – EDGEBROOK CLOSE	Total	400	5	1	1	64	0	9	95	175				44.00
	Regular		5	1	1	53	0	9	57	126	0	0	1	
	Advance		0	0	0	11	0	0	38	49				
25 – EDGEBROOK PARK	Total	475	1	1	4	57	0	4	88	155	•			32.63
	Regular		1	1	4	44	0	4	57	111	0	0	0	
00 50050100514514	Advance	401	0	0	0	13	0	0	31	44				05.00
26 – EDGERIDGE VIEW	Total	491	9	1	4	44	0	8	106	172	0	^	•	35.03
	Regular		9	1	2	32	0	4	67	115	0	0	0	
27 HIDDENOLOGE	Advance	200	0	0	2	12	0	4	39	57				20.22
27 – HIDDENCLOSE	Total	360	4	2	7 7	46 34	0	5 4	73 64	137 114	0	0	1	38.33
	Regular Advance		3 1	0	0	34 12	0	1	9	23	U	U	1	
28 – HIDDENMEWS	Total	362	7	5	0	51	1	4	52	120				33.15
20 — HIDDEINIVIEVVS	Regular	302	5	4	0	44	1	4	44	102	2	0	0	33.13
	Advance		2	1	0	7	0	0	8	102	2	U	U	
29 – HIDDEN COVE	Total	390	3	0	5	34	0	4	84	130				33.33
ZJ – HIDDLIN GOVL	Regular	330	2	0	5	24	0	4	64	99	0	0	0	33.33
	Advance		1	0	0	10	0	0	20	31	U	U	U	
30 – HIDDENVALLEY	Total	487	3	9	3	76	0	2	105	198				40.66
LANDING	Regular	107	2	4	3	61	0	2	87	159	0	0	0	10.00
	Advance		1	5	0	15	0	0	18	39	Ü	J	J	
31 – HIDDENVALLEY VALE	Total	522	2	1	1	69	0	2	108	183				35.25
	Regular		2	1	1	61	0	2	84	151	0	1	0	
	Advance		0	0	0	8	0	0	24	32	-	-	-	

Poll	Туре	Names on List	JENNIFER BURGESS	A MICHELLE GLAVINE	BA POLLY KNOWLTON COCKET	AS KATHY MACDONALD	B DAVE WOODY PHILLIPS	ROBERT PRCIC	34 JIM PRENTICE	V	S	D	R	Voter Turnout (%)
32 – HIDDENVALLEY PLACE	Total	444	6	6	3	71	0	4	75	165				37.16
	Regular		6	6	1	54	0	3	56	126	0	0	0	
	Advance		0	0	2	17	0	1	19	39				
33 — HIDDENVALLEY MANOR		457	2	5	5	53	0	5	72	142				31.07
	Regular		2	5	5	44	0	3	63	122	0	0	0	
	Advance		0	0	0	9	0	2	9	20				00.54
34 – HIDDENVALLEY GROVE	Total	443	7	4	7	47	0	2	77	144	0	0	^	32.51
	Regular		7	3	7	32	0	2	71	122	0	0	0	
25 HIDDENIVALLEY VILLAC	Advance Total	413	0	1	0 5	15 53	0	0	6 58	22 138				33.90
35 — HIDDENVALLEY VILLAS		413	7 c	7 7	5 5	53	0	8 7	58 50	138	0	0	2	33.90
	Regular Advance		6 1	0	0	0	0	1	8	128	U	U	Z	
36 – HIDDENSPRING	Total	414	7	6	7	51	0	7	50	128				30.92
30 – HIDDENSI KING	Regular	414	7	6	7	47	0	7	50	124	0	0	0	30.32
	Advance		0	0	0	4	0	0	0	4	U	Ü	U	
37 – HIDDENRANCH CRES	Total	522	9	3	12	85	0	2	95	206				39.46
	Regular		9	3	10	67	0	1	87	177	0	0	0	
	Advance		0	0	2	18	0	1	8	29				
38 – HIDDENRANCH PLACE	Total	441	6	3	2	75	0	3	68	157				35.60
	Regular		6	1	2	66	0	3	58	136	0	0	0	
	Advance		0	2	0	9	0	0	10	21				
39 — HIDDENRANCH ROAD	Total	472	13	6	7	57	0	8	73	164				34.75
	Regular		11	5	7	49	0	7	67	146	0	0	0	
	Advance		2	1	0	8	0	1	6	18				
40 — HIDDENHILLS PLACE	Total	432	12	4	6	49	0	3	58	132				30.56
	Regular		11	1	5	43	0	2	55	117	0	0	0	
	Advance		1	3	1	6	0	1	3	15				
41 — HIDDENHILLS ROAD	Total	404	13	6	1	40	1	3	75	139				34.41
	Regular		12	6	1	35	1	3	60	118	0	0	0	
	Advance		1	0	0	5	0	0	15	21				0.0
42 – HAMPSTEAD TERRACE	Total	524	2	0	5	36	2	4	99	148				28.24
	Regular		1	0	5	25	1	4	50	86	1	0	0	
	Advance		1	0	0	11	1	0	49	62				

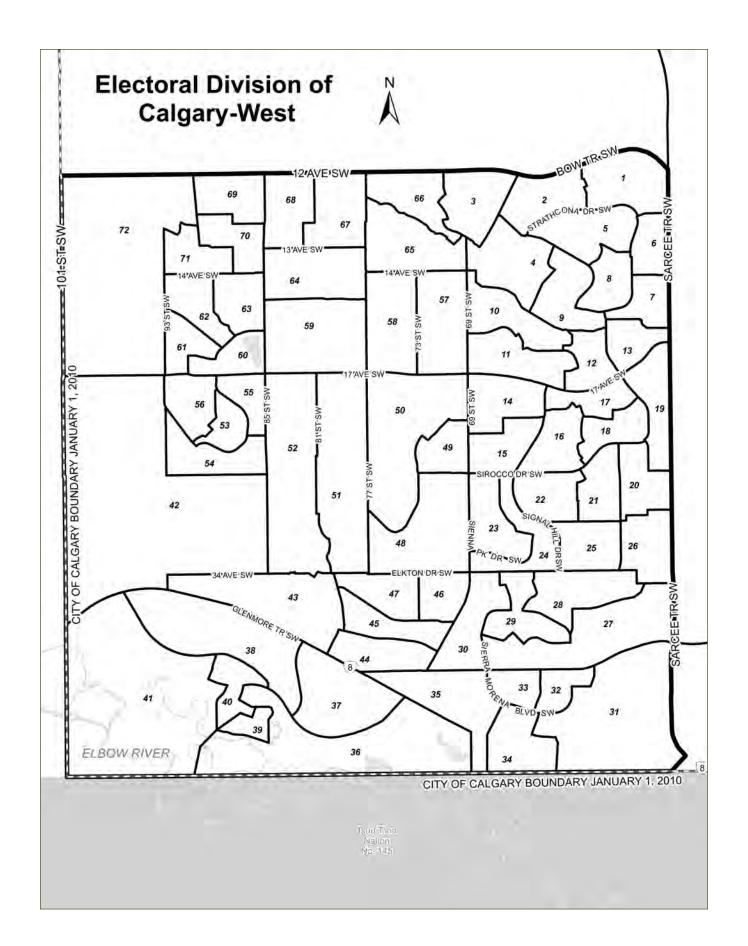
Poll	Туре	Names on List	JENNIFER BURGESS	A MICHELLE GLAVINE	AP POLLY KNOWLTON COCKET	AS KATHY MACDONALD	B DAVE WOODY PHILLIPS	ROBERT PRCIC	3 JIM PRENTICE	V	S	D	R	Voter Turnout (%)
43 – HAMPSTEAD ROAD	Total	586	5	2	3	46	0	5	115	176				30.20
	Regular		4	1	0	37	0	4	62	108	0	0	1	
	Advance		1	1	3	9	0	1	53	68				
44 — HAMPSTEAD WAY	Total	518	2	0	1	38	0	5	135	181				34.94
	Regular		1	0	1	31	0	4	68	105	0	0	0	
	Advance		1	0	0	7	0	1	67	76				
45 — HAMPSTEAD CIRCLE	Total	642	6	1	1	46	1	5	160	220				34.27
	Regular		5	1	1	34	1	3	109	154	0	0	0	
	Advance		1	0	0	12	0	2	51	66				
46 — HAMPSTEAD COURT	Total	533	4	3	3	57	0	11	117	195				36.77
	Regular		2	2	3	38	0	11	71	127	0	0	1	
	Advance		2	1	0	19	0	0	46	68				
47 — HAMPSHIRE GROVE	Total	380	5	7	7	36	2	9	88	154		^	^	40.53
	Regular		2	6	5	23	2	6	60	104	1	0	0	
48 — HAMPTON MEWS	Advance	E00	3	1	2	13 72	0	3 11	28 166	50 265				45.69
40 — MAINIPTUIN INIEWS	Total	580	13 11	1	1	49	1	9	100	200 174	0	0	0	43.09
	Regular Advance		2	0	0	23	0	2	64	91	U	U	U	
49 — HAMPTON CLOSE	Total	520	1	3	4	36	1	5	141	191				36.73
40 - TIAINII TON OLOGE	Regular	320	0	3	4	22	1	4	78	112	0	0	0	30.73
	Advance		1	0	0	14	0	1	63	79	U	U	U	
50 — HAMPTON TERRACE	Total	463	0	0	3	39	0	6	139	187				40.39
	Regular		0	0	3	27	0	6	83	119	0	0	0	
	Advance		0	0	0	12	0	0	56	68				
51 — HAMPTON LINK	Total	408	7	0	3	33	0	4	103	150				36.76
	Regular		5	0	3	20	0	2	67	97	0	0	0	
	Advance		2	0	0	13	0	2	36	53				
52 — HAMPTON HEIGHTS	Total	461	2	1	5	63	0	4	126	201				43.60
	Regular		2	1	4	42	0	2	75	126	0	0	0	
	Advance		0	0	1	21	0	2	51	75				
53 — HAMPTON WAY	Total	545	5	1	0	32	0	4	170	212				38.90
	Regular		4	1	0	20	0	3	114	142	0	0	0	
	Advance		1	0	0	12	0	1	56	70				

Poll	Туре	Names on List	JENNIFER BURGESS	W MICHELLE GLAVINE	AS POLLY KNOWLTON COCKET	AS KATHY MACDONALD	DAVE WOODY PHILLIPS	ROBERT PRCIC	3 JIM PRENTICE	V	S	D	R	Voter Turnout (%)
54 — CITADEL	Total	287	1	3	0	45	1	3	66	119				41.46
	Regular		1	3	0	28	1	2	49	84	0	0	0	
	Advance		0	0	0	17	0	1	17	35				
55 — SHERWOOD MEADOW	Total	568	9	2	2	45	0	5	77	140				24.65
	Regular		8	1	1	38	0	2	65	115	0	0	0	
	Advance		1	1	1	7	0	3	12	25				
56 – SHERWOOD CIRCLE	Total	456	0	1	0	26	0	8	81	116				25.44
	Regular		0	0	0	22	0	3	65	90	0	0	0	
	Advance		0	1	0	4	0	5	16	26				
57 – SHERWOOD RISE	Total	424	4	0	2	14	3	5	63	91				21.46
	Regular		4	0	2	8	3	5	46	68	0	0	0	
	Advance		0	0	0	6	0	0	17	23				
58 — KINCORA MANOR	Total	527	6	8	2	49	0	10	100	175	0	•		33.40
	Regular		6	8	2	42	0	9	92	159	0	0	1	
TO KINOODA DADK	Advance	401	0	0	0	7	0	1	8	16				00.40
59 – KINCORA PARK	Total	401	5	3	1	27 27	0	3	67 56	106 94	0	0	0	26.43
	Regular Advance		5	3	1		0	1	56 11	94 12	0	U	U	
60 – KINCORA LANDING	Total	411	0	3	0	0 42	0	4	78	132				32.36
00 - KINCOKA LANDING	Regular	411	1	1	3	38	0	4	65	112	0	0	1	32.30
	Advance		0	2	1	4	0	0	13	20	U	U	1	
61 – KINCORA POINT	Total	449	4	6	0	51	0	4	81	146				32.52
or minodivitioni	Regular	440	4	5	0	45	0	1	76	131	0	0	0	02.02
	Advance		0	1	0	6	0	3	5	15	Ü	Ů		
62 – KINCORA GARDEN	Total	434	3	1	1	33	0	1	81	120				27.65
	Regular		3	1	1	32	0	1	79	117	0	0	0	
	Advance		0	0	0	1	0	0	2	3				
63 – SHERWOOD COMMON	Total	359	0	0	0	4	0	4	50	58				16.43
	Regular		0	0	0	0	0	3	34	37	0	0	1	
	Advance		0	0	0	4	0	1	16	21				
64/65 – SHERWOOD ROAD /	Total	137	2	0	0	3	0	0	62	67				48.91
SHERWOOD SQUARE	Regular		2	0	0	2	0	0	37	41	0	0	0	
	Advance		0	0	0	1	0	0	25	26				

Poll	Туре	Names on List	JENNIFER BURGESS	WICHELLE GLAVINE	AP POLLY KNOWLTON COCKET	AS KATHY MACDONALD	B DAVE WOODY PHILLIPS	ROBERT PRCIC	JIM PRENTICE	V	S	D	R	Voter Turnout (%)
66 – KINCORA MEWS	Total	116	4	0	0	4	1	1	15	25				21.55
	Regular		4	0	0	4	1	1	11	21	0	0	0	
	Advance		0	0	0	0	0	0	4	4				
67 – KINCORA GLEN	Total	575	9	0	5	48	0	4	61	127				22.09
	Regular		8	0	5	42	0	3	55	113	0	0	0	
	Advance		1	0	0	6	0	1	6	14				
68 – KINLEA WAY	Total	322	0	0	0	41	0	3	58	102				31.68
	Regular		0	0	0	33	0	3	57	93	0	0	0	
	Advance		0	0	0	8	0	0	1	9				
69/70/71 — NOLAN HILL LANE/ NOLANSHIRE/	Total	147	7	3	1	24	0	6	30	71				48.30
NOLANFIELDRISE	Regular		6	2	1	22	0	6	25	62	0	0	0	
	Advance		1	1	0	2	0	0	5	9				
72 — NOLAN MANOR	Total	126	2	2	0	12	0	5	17	38	•	0	^	30.16
	Regular		2	2	0	10	0	4	13	31	0	0	0	
73 – SAGE BANK SOUTH	Advance	146	0	0	0	2	0	1	4 20	7				23.97
12 — SAGE BAINN SUUTH	Total	140	6 6	0	1	8 5	0	0	20 15	35 27	0	0	0	23.97
	Regular Advance		0	0	0	3	0	0	5	8	U	U	U	
74 – SAGE VALLEY GREEN	Total	340	2	2	1	42	0	3	42	92				27.06
74 - SAUL VALLET UILLIN	Regular	340	2	1	1	30	0	2	33	69	0	0	0	27.00
	Advance		0	1	0	12	0	1	9	23	U	U	U	
75 – SAGEHILL WAY	Total	449	4	1	0	38	2	3	57	105				23.39
	Regular		0	1	0	31	2	1	43	78	0	0	0	
	Advance		4	0	0	7	0	2	14	27				
76 – SAGEVALLEY CLOSE	Total	398	5	4	3	32	0	0	26	70				17.59
	Regular		1	1	3	26	0	0	24	55	0	0	0	
	Advance		4	3	0	6	0	0	2	15				
77 – SAGEVALLEY DRIVE	Total	251	3	1	0	22	0	2	16	44				17.53
	Regular		3	1	0	17	0	0	11	32	0	0	0	
	Advance		0	0	0	5	0	2	5	12				
78 – SAGE BANK NORTH	Total	175	4	1	2	17	0	1	14	39				22.29
	Regular		3	1	1	13	0	1	8	27	0	0	0	
	Advance		1	0	1	4	0	0	6	12				

Poll	Туре	Names on List	JENNIFER BURGESS	W MICHELLE GLAVINE	BA POLLY KNOWLTON COCKET	AS KATHY MACDONALD	S DAVE WOODY PHILLIPS	ROBERT PRCIC	33 JIM PRENTICE	V	S	D	R	Voter Turnout (%)
79/80/81 – SAGE BERRY /	Total	249	3	2	0	29	0	2	34	70				28.11
NOLANFIELD / NOLAN CLIFF	Regular		3	2	0	23	0	2	28	58	0	0	0	
5	Advance		0	0	0	6	0	0	6	12				
82 - ADVANCE*	Advance	0	0	0	0	5	0	1	20	26	19	0	1	
83 — MOBILE — EDGEMONT RETIREMENT COMMUNITY	Mobile	0	1	0	0	10	0	3	46	60	0	0	1	
84 – SPECIAL	Special	0	2	2	2	36	0	1	70	113	0	18	0	
Total (Advance)			69	37	36	805	1	96	1,924	2,968				
Total		32,743	444	212	248	3,545	23	458	6,912	11,842	33	19	14	36.27
	Vote Coun	t %	4%	2%	2%	30%	0%	4%	58%					

^{*}Denotes ballots cast by vote tabulator in which the polling subdivision was not specified on the ballot.



SUMMARY OF RESULTS BY POLL - CALGARY-WEST

Poll	Туре	Names on List	34 MIKE ELLIS	E DAVID KHAN	JOS BRIAN MALKINSON	AV TROY MILLINGTON	AN SHEILA TAYLOR	V	S	D	R	Voter Turnout (%)
Total	Vote Coun	30,541 t %	4,836 44%	927 9%	337 3%	264 2%	4,530 42%	10,894	7	1	17	35.73
1-STRADWICK	Total	412	55	14	8	5	47	129				31.31
	Regular		43	12	6	3	35	99	0	0	0	
	Advance		12	2	2	2	12	30				
2 – STRATHBURY	Total	422	79	23	6	7	82	197				46.92
	Regular		59	20	5	7	71	162	0	1	0	
	Advance		20	3	1	0	11	35				
3-STRADDOCK	Total	513	91	18	8	5	83	205				39.96
	Regular		64	12	5	5	58	144	0	0	0	
	Advance		27	6	3	0	25	61				
4 — STRATHAVEN	Total	425	101	23	7	6	98	235				55.29
	Regular		76	17	5	6	68	172	1	0	0	
	Advance		25	6	2	0	30	63				
5-STRATTON	Total	482	99	34	5	6	76	220				45.64
	Regular		78	30	5	6	56	175	0	0	0	
	Advance		21	4	0	0	20	45				
6 – STRATHCONA NORTH	Total	388	41	24	8	4	61	138				35.57
	Regular		26	19	5	3	52	105	0	0	0	
	Advance		15	5	3	1	9	33				
7 – STRATHCONA SOUTH	Total	314	55	11	8	10	45	129				41.08
	Regular		40	9	7	8	25	89	0	0	0	
	Advance		15	2	1	2	20	40				
8 – STRATHLORNE	Total	428	106	27	3	4	80	220				51.40
	Regular		71	20	1	4	62	158	0	0	0	
	Advance		35	7	2	0	18	62				
9 – STRADBROOKE	Total	509	83	27	7	11	117	245				48.13
	Regular		72	23	6	9	85	195	1	0	0	
	Advance		11	4	1	2	32	50				
10 - CHRISTIE KNOLL	Total	490	92	13	9	2	79	195				39.80
	Regular		62	11	5	2	47	127	1	0	0	
	Advance		30	2	4	0	32	68				

Poll	Туре	Names on List	MIKE ELLIS	E DAVID KHAN	G BRIAN MALKINSON	AV TROY MILLINGTON	AN SHEILA TAYLOR	V	S	D	R	Voter Turnout (%)
11 – CHRISTIE BRIAR	Total	503	102	16	1	1	83	203				40.36
	Regular		73	14	0	1	56	144	0	0	0	
	Advance		29	2	1	0	27	59				
12 – CHRISTIE PARK SOUTH	Total	351	57	16	0	1	59	133				38.18
	Regular		44	14	0	1	45	104	0	0	1	
	Advance		13	2	0	0	14	29				
13 – CHRISTIE GARDENS	Total	405	31	8	1	0	26	66				16.30
	Regular		20	8	1	0	10	39	0	0	0	
	Advance		11	0	0	0	16	27				
14 – SIMCOE WESTSIDE REC		385	50	6	7	7	56	126				32.73
	Regular		26	4	7	5	32	74	0	0	0	
	Advance		24	2	0	2	24	52				
15 – SIMCOE SOUTH	Total	476	74	19	7	3	85	188		•		39.50
	Regular		57	14	7	3	48	129	0	0	0	
1C CIONATUDE	Advance	E00	17	5 14	0	0	37	59				20.00
16 – SIGNATURE	Total	502	58 44	14 14	5	0	78 53	155 112	0	0	0	30.88
	Regular Advance		14	0	1 4	0	25	43	U	U	U	
017 – SIGNATURE VIEW	Total	645	108	23	7	1	67	206				31.94
017 - SIGNATORE VIEW	Regular	043	68	14	3	1	47	133	0	0	0	31.34
	Advance		40	9	4	0	20	73	U	U	U	
18 – SIROCCO PLACE	Total	439	50	15	0	3	56	124				28.25
20 00000 . 2.02	Regular		33	15	0	3	43	94	1	0	0	20.20
	Advance		17	0	0	0	13	30				
19 – SIGNAL HILL GREEN	Total	337	22	10	4	4	32	72				21.36
	Regular		15	8	4	2	18	47	0	0	0	
	Advance		7	2	0	2	14	25				
20 - SIGNAL HILL CIRCLE	Total	384	38	13	3	0	54	108				28.13
	Regular		26	11	3	0	40	80	0	0	0	
	Advance		12	2	0	0	14	28				
21 – SIGNAL RIDGE	Total	414	61	13	6	4	51	135				32.61
	Regular		48	9	6	4	35	102	0	0	0	
	Advance		13	4	0	0	16	33				

Poll	Туре	Names on List	34 MIKE ELLIS	E DAVID KHAN	G BRIAN MALKINSON	AV TROY MILLINGTON	AN SHEILA TAYLOR	V	S	D	R	Voter Turnout (%)
22 – SIENNA HEIGHTS	Total	516	93	17	5	3	105	223				43.22
	Regular		73	15	4	3	69	164	0	0	0	
	Advance		20	2	1	0	36	59				
23 – SIENNA PARK WEST	Total	592	105	13	2	4	90	214				36.15
	Regular		97	10	2	4	77	190	0	0	0	
	Advance		8	3	0	0	13	24				
24 – SIENNA PARK EAST	Total	530	148	17	3	0	73	241				45.66
	Regular		133	15	3	0	67	218	0	0	1	
0.5	Advance	400	15	2	0	0	6	23				07.00
25 — SIENNA HILLS	Total	489	82	16	6	0	80	184	0	•	0	37.63
	Regular		53	11	6	0	61	131	0	0	0	
26 — SIGNAL HILL HTS	Advance	433	29 47	5 9	0	0 2	19 58	53				27.40
20 — SIGNAL HILL HIS	Total Regular	433	38	9	2	1	58 43	119 93	0	0	0	27.48
	Advance		30 9	0	1	1	45 15	95 26	U	U	U	
27 – SIERRA MORENA	Total	461	87	18	3	6	80	194				42.52
CIRCLE	Regular	401	73	16	3	6	68	166	0	0	2	72.02
	Advance		14	2	0	0	12	28	Ü	Ü	_	
28 – SIGNAL HILL SOUTH	Total	490	90	16	4	4	89	203				41.63
	Regular		72	12	4	3	71	162	0	0	1	
	Advance		18	4	0	1	18	41				
29 – SIERRA VISTA	Total	511	75	25	9	8	95	212				41.49
	Regular		65	25	5	8	75	178	0	0	0	
	Advance		10	0	4	0	20	34				
30 — SIERRA MORENA GREEN	Total	400	69	11	3	6	80	169				42.50
	Regular		60	10	3	4	62	139	0	0	1	
	Advance		9	1	0	2	18	30				
31 — SIERRA MADRE	Total	463	85	20	11	3	106	225				48.81
	Regular		79	18	11	3	95	206	0	0	1	
	Advance		6	2	0	0	11	19				
32 – SIERRA MORENA CLOSI		543	71	33	11	1	94	210				38.67
	Regular		64	33	10	1	88	196	1	0	0	
	Advance		7	0	1	0	6	14				

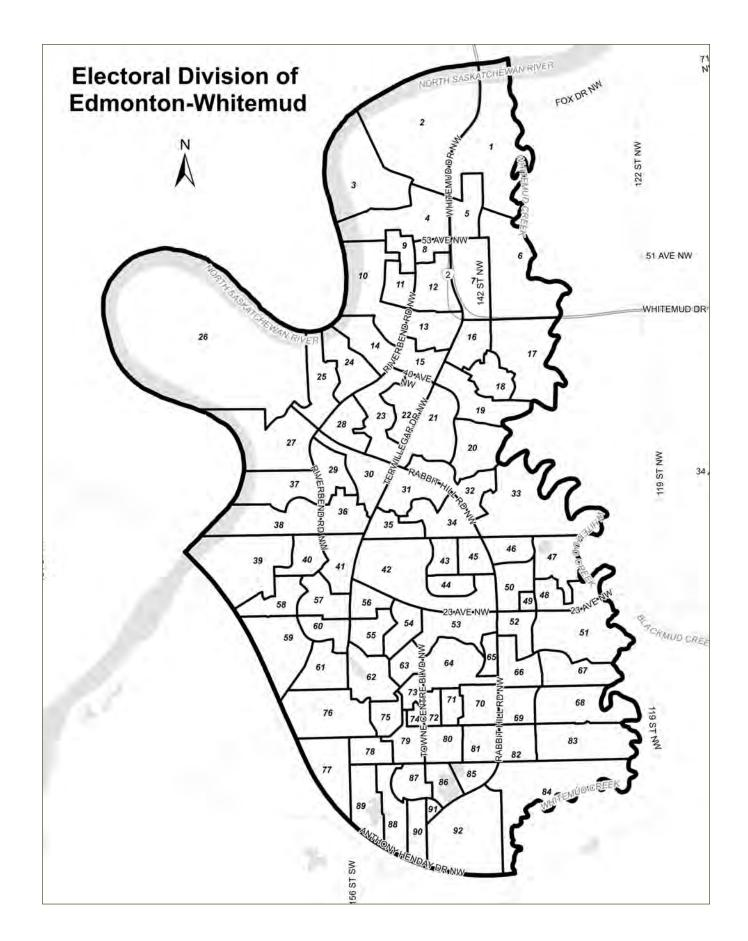
Poll	Туре	Names on List	MIKE ELLIS	E DAVID KHAN	G BRIAN MALKINSON	AV TROY MILLINGTON	AN SHEILA TAYLOR	V	S	D	R	Voter Turnout (%)
33 – SIERRA NEVADA	Total	488	128	11	7	5	110	261				53.69
	Regular		111	8	6	5	85	215	0	0	1	
	Advance		17	3	1	0	25	46				
34 — SIERRA NEVADA PLACE	Total	372	49	17	3	6	58	133				35.75
	Regular		43	17	3	6	51	120	0	0	0	
	Advance		6	0	0	0	7	13				
35 — SIERRA MORENA LANDING	Total	506	132	16	12	8	86	254				50.20
LANDING	Regular		112	15	12	7	64	210	0	0	0	
	Advance		20	1	0	1	22	44				
36 – DISCOVERY VALLEY	Total	433	91	4	3	4	62	164				37.88
	Regular		77	4	3	4	55	143	0	0	0	
07	Advance	470	14	0	0	0	7	21				10.10
37 – DISCOVERY RIDGE EAST	Total	472	94	17	4	5	97	217		•		46.19
	Regular		73	15	4	4	68	164	0	0	1	
30 DISCOVEDY DIDGE WAY	Advance	550	21 76	2 12	0	1 2	29 125	53 216				39.45
38 – DISCOVERY RIDGE WAY		330	76 59	9	1	2	96	167	0	0	1	39.43
	Regular Advance		17	3	0	0	29	49	U	U	1	
39 – WEDGEWOODS EAST	Total	500	41	3 14	5	5	59	124				24.80
33 - WLDGLWOODS LAST	Regular	300	33	14	5	4	44	100	0	0	0	24.00
	Advance		8	0	0	1	15	24	U	U	U	
40 – DISCOVERY RIDGE LANE	Total	441	51	11	6	4	38	110				24.94
	Regular		40	11	4	4	26	85	0	0	0	
	Advance		11	0	2	0	12	25				
41 – DISCOVERY RIDGE WEST	Total	553	57	9	3	4	87	160				28.93
	Regular		48	8	2	4	67	129	0	0	0	
	Advance		9	1	1	0	20	31				
42 – SLOPEVIEW	Total	387	51	5	6	1	45	108				27.91
	Regular		45	4	6	1	31	87	0	0	0	
	Advance		6	1	0	0	14	21				
43 - SPRINGBANK FORTRESS	Total	319	46	9	2	11	48	116				36.36
	Regular		37	7	2	11	34	91	0	0	0	
	Advance		9	2	0	0	14	25				

Poll	Туре	Names on List	34 MIKE ELLIS	E DAVID KHAN	JO BRIAN MALKINSON	AV TROY MILLINGTON	ASHEILA TAYLOR	V	S	D	R	Voter Turnout (%)
44 – LOWER SPRINGBANK	Total	469	55	11	6	15	68	155				33.26
HILL	Regular		51	10	6	15	51	133	0	0	1	
	Advance		4	1	0	0	17	22				
45 — SPRINGBANK WAY	Total	424	82	10	7	4	103	206				48.58
	Regular		66	8	5	2	75	156	0	0	0	
	Advance		16	2	2	2	28	50				
46 — SPRINGBANK GATE	Total	419	34	8	3	1	63	109				26.01
	Regular		32	7	2	1	52	94	0	0	0	
	Advance		2	1	1	0	11	15				
47 — SPRING BLUFF	Total	407	76	3	2	4	71	156				38.33
	Regular		52	2	2	4	53	113	0	0	0	
	Advance		24	1	0	0	18	43				
48 — ELMONT	Total	583	80	14	3	2	74	173				29.67
	Regular		51	12	2	2	40	107	0	0	0	
	Advance		29	2	1	0	34	66				
49 — SPRINGBOROUGH WAY	Total	468	60	15	7	2	46	130				27.78
	Regular		43	11	7	2	37	100	0	0	0	
	Advance		17	4	0	0	9	30				
50 — SPRINGBOROUGH WEST	Total	422	52	6	6	4	40	108				25.59
	Regular		43	6	4	4	34	91	0	0	0	
	Advance		9	0	2	0	6	17				
51 — SPRINGVALLEY EAST	Total	498	69	15	1	3	64	152				30.52
	Regular		56	11	1	2	48	118	1	0	0	
	Advance		13	4	0	1	16	34				
52/72 — SPRINGVALLEY WEST / ASPENSHIRE	Total	460	62	7	4	6	48	127				27.61
WEST / ASPENSHIKE	Regular		47	5	4	6	41	103	0	0	0	
	Advance		15	2	0	0	7	24				
53 — TREMBLANT WAY	Total	342	36	3	7	1	23	70				20.76
	Regular		34	1	7	0	19	61	0	0	1	
	Advance		2	2	0	1	4	9				
54 — VAL GARDENA	Total	382	34	6	9	1	26	76				19.90
	Regular		25	6	7	1	20	59	0	0	0	
	Advance		9	0	2	0	6	17				

Poll	Туре	Names on List	34 MIKE ELLIS	E DAVID KHAN	D BRIAN MALKINSON	AV TROY MILLINGTON	AS SHEILA TAYLOR	V	S	D	R	Voter Turnout (%)
55 – ST. MORITZ	Total	416	23	8	3	5	48	87				20.91
	Regular		22	6	3	5	26	62	0	0	0	
	Advance		1	2	0	0	22	25				
56 – TREMBLANT WEST	Total	313	38	4	0	6	52	100				31.95
	Regular		32	4	0	4	39	79	0	0	0	
	Advance		6	0	0	2	13	21				
57 — ASPEN MEADOWS	Total	408	69	9	3	0	47	128				31.37
	Regular		42	3	1	0	28	74	0	0	0	
50/05 100511 01005	Advance		27	6	2	0	19	54				05.70
58/65 — ASPEN RIDGE SOUTH / ASPEN	Total	489	102	12	3	5	53	175	0	0	^	35.79
RIDGE NORTH	Regular		68	12	3	4	34	121	0	0	0	
59/64 — ASPEN DALE /	Advance Total	485	34 82	0 11	0	1 5	19 40	54 140				28.87
ASPEN SUMMIT	Regular	460	60	10	0	2	40 27	99	1	0	0	20.07
	Advance		22	10	2	3	13	41	1	U	U	
60 – ASPEN STONE SOUTH	Total	376	34	9	8	2	15	68				18.09
oo her en orone ooom	Regular	0,0	23	6	8	2	11	50	0	0	0	10.00
	Advance		11	3	0	0	4	18				
61 – ASPEN HILLS CLOSE	Total	441	39	1	7	4	35	86				19.50
	Regular		31	1	5	3	31	71	0	0	0	
	Advance		8	0	2	1	4	15				
62 – ASPEN HILLS WAY	Total	348	43	9	3	1	56	112				32.47
	Regular		39	9	2	0	53	103	0	0	1	
	Advance		4	0	1	1	3	9				
63 — ASPEN STONE NORTH	Total	444	59	4	2	1	43	109				24.55
	Regular		45	4	2	1	34	86	0	0	0	
	Advance		14	0	0	0	9	23				
66 – STRATHRIDGE	Total	551	74	20	6	6	83	189				34.30
	Regular		54	10	5	1	58	128	0	0	0	
	Advance		20	10	1	5	25	61				
67 — STRATHLEA EAST	Total	459	84	14	1	2	65	166	_	_	_	36.17
	Regular		61	9	1	1	42	114	0	0	0	
	Advance		23	5	0	1	23	52				

Poll	Туре	Names on List	34 MIKE ELLIS	E DAVID KHAN	dd brian malkinson	AV TROY MILLINGTON	AS SHEILA TAYLOR	٧	S	D	R	Voter Turnout (%)
68 – STRATHLEA WEST	Total	396	55	5	4	1	50	115				29.04
	Regular		43	4	2	0	28	77	0	0	0	
	Advance		12	1	2	1	22	38				
69 — ASPEN SHIRE NORTH	Total	228	31	3	2	2	15	53				23.25
	Regular		22	2	1	2	13	40	0	0	0	
	Advance		9	1	1	0	2	13				
70 – ASPEN SHIRE SOUTH	Total	394	37	2	4	1	24	68				17.26
	Regular		30	1	4	1	19	55	0	0	0	
	Advance		7	1	0	0	5	13				
71 – ASCOT	Total	246	30	7	1	1	14	53				21.54
	Regular		25	4	0	1	9	39	0	0	0	
	Advance		5	3	1	0	5	14				
73 – ADVANCE*	Advance		11	2	0	1	12	26	0	0	2	
74 – MOBILE – WENTWORTH COURT, WENTWORTH RESIDENCE	Mobile		34	5	1	0	7	47	0	0	2	
75 – MOBILE – SIGNATURE MANOR, AMICA AT ASPEN WOODS	Mobile		86	12	5	0	19	122	0	0	0	
76 – SPECIAL	Special		44	5	5	2	46	102	0	0	0	
Total (Advance)			1,045	157	59	38	1,153	2,452				
Total (AII)		30,541	4,836	927	337	264	4,530	10,894	7	1	17	35.73
	Vote Count	%	44%	9%	3%	2%	42%					

^{*}Denotes ballots cast by vote tabulator in which the polling subdivision was not specified on the ballot.



SUMMARY OF RESULTS BY POLL - EDMONTON-WHITEMUD

Poll Total	Туре	Names on List 35,795	WRP 2,680	94 RENÉ MALENFANT	SO STEPHEN MANDEL	AP WILLIAM MUNSEY	ADN BOB TURNER		V 14,163	\$ 11	D 17	R 14	Voter Turnout (%) 39.65
	Vote Count		19%	1%	42%	1%	22%	14%					
1 – BROOKSIDE N	Total	377	40	5	107	7	51	24	234				62.07
	Regular		35	5	92	5	47	22	206	0	0	0	
	Advance		5	0	15	2	4	2	28				
2 – Brander N	Total	466	31	2	98	4	53	37	225				48.28
	Regular		30	2	85	4	45	28	194	0	0	0	
	Advance		1	0	13	0	8	9	31				10.00
3 – Brander NW	Total	432	20	0	59	4	81	22	186	•	•	•	43.06
	Regular		18	0	43	4	58	17	140	0	0	0	
4 DDANDED OFNITDAL	Advance	207	2	0	16	0	23	5	46				20.40
4 – BRANDER CENTRAL	Total	387	18	3	40	0	47	10	118	٥	0	0	30.49
	Regular Advance		11 7	1 2	34 6	0	40 7	9 1	95 23	0	0	0	
5 – BROOKSIDE W CENTRAL	Total	355	15	1	47	6	46	7	122				34.37
3 - DINOUNSIDE W GENTRAL	Regular	333	15	1	46	5	41	7	115	0	0	0	34.37
	Advance		0	0	1	1	5	0	7	U	U	U	
6 – OLD RIVERBEND E	Total	384	34	3	83	10	78	19	227				59.11
O OLD MIVERDEND E	Regular	004	30	2	76	9	68	17	202	0	0	0	00.11
	Advance		4	1	7	1	10	2	25	Ů	Ŭ	Ů	
7 — RIVERBEND	Total	348	28	5	80	4	64	17	198				56.90
BRAMLEY-MOORE	Regular		27	4	60	3	56	16	166	0	0	0	
	Advance		1	1	20	1	8	1	32				
8 – RIVERBEND NELSON	Total	366	11	2	37	0	35	16	101				27.87
	Regular		7	2	23	0	27	13	72	0	0	1	
	Advance		4	0	14	0	8	3	29				
9 – RIVERBEND CENTRAL	Total	404	11	1	28	1	56	8	105				25.99
	Regular		7	1	24	0	44	4	80	0	0	0	
	Advance		4	0	4	1	12	4	25				
10 - RIVERBEND W CENTRAL	Total	359	27	0	53	5	27	10	122				33.98
	Regular		17	0	29	4	17	4	71	0	0	0	
	Advance		10	0	24	1	10	6	51				

 $V = Valid \ Ballots$ $S = Spoiled \ Ballots$ $D = Declined \ Ballots$ $R = Rejected \ Ballots$

Poll	Туре	Names on List	AND TIM GROVER	AS RENÉ MALENFANT	3 STEPHEN MANDEL	A WILLIAM MUNSEY	JON BOB TURNER	E DONNA WILSON	V	S	D	R	Voter Turnout (%)
11 - RIVERBEND S CENTRAL	Total	321	35	1	52	1	54	22	165				51.40
	Regular		22	0	24	1	26	16	89	0	0	0	
	Advance		13	1	28	0	28	6	76				
12 – RIVERBEND WHITEMUD	Total	447	27	2	83	6	69	20	207				46.31
	Regular		16	2	59	5	39	15	136	0	0	0	
	Advance		11	0	24	1	30	5	71				
13 — RIVERBEND EAST	Total	446	20	0	69	2	75	28	194				43.50
	Regular		16	0	52	1	52	20	141	0	0	0	
	Advance		4	0	17	1	23	8	53				
14 – RIVERBEND RAMSAY	Total	386	35	1	81	1	59	10	187	•	•	•	48.45
	Regular		20	1	57	0	43	6	127	0	0	0	
15 DIVEDDEND DELLIV	Advance	277	15	0	24	1	16	4	60				40.40
15 — RIVERBEND REILLY	Total	377	28	0	55 38	1	76	15	175	0	٥	٥	46.42
	Regular Advance		23 5	0	38 17	1	57 19	11 4	130 45	0	0	0	
16 – BROOKVIEW N WEST	Total	456	38	2	55	6	23	30	154				33.77
10 - DROORVIEW IN WEST	Regular	430	34	1	51	6	19	27	134	0	0	0	33.77
	Advance		4	1	4	0	4	3	16	U	U	U	
17 – BVIEW BUTTERWORTH	Total	377	30	0	86	1	36	28	181				48.01
1, Brieff Borreitmonth	Regular	077	16	0	64	1	32	24	137	0	0	0	10.01
	Advance		14	0	22	0	4	4	44				
18 – BROOKVIEW CENTRE	Total	442	49	1	89	2	43	41	225				50.90
	Regular		37	1	75	2	34	38	187	0	0	0	
	Advance		12	0	14	0	9	3	38				
19 – BUTCHART	Total	455	37	0	102	2	47	45	233				51.21
	Regular		34	0	78	2	41	40	195	0	0	0	
	Advance		3	0	24	0	6	5	38				
20 – BURLEY	Total	498	36	4	125	6	63	43	277				55.62
	Regular		27	3	103	5	47	34	219	0	0	0	
	Advance		9	1	22	1	16	9	58				
21 — BUCHANAN	Total	454	43	1	87	7	44	29	211				46.70
	Regular		34	1	70	4	40	25	174	0	0	1	
	Advance		9	0	17	3	4	4	37				

Poll	Туре	Names on List	AN TIM GROVER	AA RENÉ MALENFANT	3 STEPHEN MANDEL	WILLIAM MUNSEY	AD BOB TURNER	DONNA WILSON	V	S	D	R	Voter Turnout (%)
22 – TERWILLEGAR RHATIGAN	Total	432	34	2	94	2	38	49	219				50.69
	Regular		28	2	81	2	31	39	183	0	0	0	
	Advance		6	0	13	0	7	10	36				
23 — THOMAS RHATIGAN PARK		465	36	1	99	2	38	46	222				47.74
	Regular		22	0	77	1	24	41	165	0	0	0	
	Advance		14	1	22	1	14	5	57				
24 – RICE-RICHARDS	Total	430	38	1	114	0	41	26	220	0	^	0	51.16
	Regular		27	0	82	0	27	20	156 64	0	0	0	
25 – ROMANIUK	Advance Total	440	11 32	3	32 118	0	14 49	6 39	242				55.00
23 - NOWANION	Regular	440	19	3	79	0	36	29	166	0	0	0	55.00
	Advance		13	0	39	1	13	10	76	U	U	U	
26 – TERWILLEGAR POINT	Total	501	28	2	133	3	49	36	251				50.10
	Regular		20	2	94	3	32	30	181	0	0	0	
	Advance		8	0	39	0	17	6	70				
27 – HENDERSON EAGLE	Total	561	45	2	142	3	34	27	253				45.10
RIDGE	Regular		35	2	112	3	22	19	193	0	0	0	
	Advance		10	0	30	0	12	8	60				
28 – MARY LOBAY PARK	Total	373	35	0	82	1	17	22	157				42.36
	Regular		17	0	58	1	13	17	106	0	0	1	
	Advance		18	0	24	0	4	5	51				11.00
29 – FALCONER N	Total	474	29	3	104	0	38	25	199	0	•	0	41.98
	Regular		23	3	76	0	31	19	152	0	0	0	
30 – FARNELL-FERRIS	Advance Total	639	6 22	0	28 112	0 2	7 33	6 30	47 199				31.46
30 - FARNELL-FERRIS	Regular	033	19	0	89	1	33 29	28	166	0	1	1	31.40
	Advance		3	0	23	1	4	2	33	U	1	1	
31 – CARTER CREST N	Total	500	55	1	83	0	48	26	213				42.60
	Regular		38	1	49	0	33	21	142	0	0	0	
	Advance		17	0	34	0	15	5	71				
32 – BROOKVIEW-WHITEMUD	Total	486	48	0	113	3	63	24	251				51.65
CREEK	Regular		41	0	89	3	45	22	200	0	0	0	
	Advance		7	0	24	0	18	2	51				

Poll	Туре	Names on List	AN TIM GROVER	AD RENÉ MALENFANT	3 STEPHEN MANDEL	A WILLIAM MUNSEY	JO BOB TURNER	E DONNA WILSON	V	S	D	R	Voter Turnout (%)
33 – WHITEMUD CREEK E	Total	529	82	3	124	1	45	26	281				53.12
	Regular		66	2	83	1	42	26	220	0	0	0	
	Advance		16	1	41	0	3	0	61				
34 – CARTER CREST E	Total	535	65	2	108	0	29	15	219				40.93
	Regular		52	2	76	0	20	9	159	0	0	0	
	Advance		13	0	32	0	9	6	60				
35 – CARTER CREST S	Total	353	32	0	71	4	13	29	149				42.21
	Regular		27	0	48	3	10	22	110	1	0	0	
	Advance		5	0	23	1	3	7	39				
36 – FALCONER S	Total	452	43	1	69	1	24	44	182				40.27
	Regular		26	0	48	1	16	38	129	0	0	0	
	Advance		17	1	21	0	8	6	53				
37 – RIVER RIDGE N	Total	367	56	0	77	1	54	20	208				56.68
	Regular		36	0	52	1	48	16	153	1	0	0	
	Advance		20	0	25	0	6	4	55				
38 – RIVER RIDGE S	Total	442	43	2	94	5	31	22	197				44.57
	Regular		27	2	67	3	19	19	137	0	0	0	
	Advance	242	16	0	27	2	12	3	60				27.42
39 – RIVERSIDE W	Total	342	41	0	59	1	18	9	128	0	•	0	37.43
	Regular		31	0	44	1	10	8	94	0	0	0	
40 DIVEDGIDE N	Advance	270	10	0	15	0	8	1	34				40.07
40 — RIVERSIDE N	Total	379	29	4	55	3	25	37	153	0	٥	0	40.37
	Regular		22 7	4	40	3	22	32 5	123 30	0	0	0	
41 – RIVERSIDE NE	Advance Total	440	43	0	15 107	0 6	3 28	38	223				50.91
41 - KIVEKSIDE NE	Regular	440	43 29	0	88	4	25	31	223 177	0	0	1	50.91
	Advance		14	1	19	2	3	7	46	U	U	1	
42 – LEGER-LAMB	Total	486	23	0	49	1	33	36	142				29.22
TE LEGENTERIND	Regular	700	18	0	43	1	22	30	114	0	0	0	LJ.LL
	Advance		5	0	6	0	11	6	28	U	U	U	
43 – LAUBER-LATTA	Total	350	14	0	77	3	19	26	139				39.71
IO DIODER BITTI	Regular	000	11	0	71	2	14	24	122	0	0	0	JJ./ 1
	Advance		3	0	6	1	5	2	17	J	3	3	
	Auvanoc					1	<u> </u>		1/				

Poll	Туре	Names on List	AN TIM GROVER	AD RENÉ MALENFANT	3 STEPHEN MANDEL	A WILLIAM MUNSEY	AD BOB TURNER	■ DONNA WILSON	V	S	D	R	Voter Turnout (%)
44 – LEMIEUX-LOEWEN	Total	328	28	0	71	1	29	21	150				45.73
	Regular		24	0	54	0	19	15	112	0	0	0	
	Advance		4	0	17	1	10	6	38				
45 — LEIGH-LIVINGSTONE	Total	416	17	1	62	0	54	37	171				41.11
	Regular		17	1	47	0	47	36	148	0	0	0	
	Advance		0	0	15	0	7	1	23				
46 — HAYWARD-HILLIARD	Total	444	14	2	64	0	49	22	151				34.01
	Regular		10	2	45	0	43	19	119	2	0	0	
	Advance		4	0	19	0	6	3	32				
47 — HOLLINGSWORTH	Total	365	20	0	74	3	10	27	134				36.71
	Regular		18	0	60	2	8	20	108	0	0	0	
	Advance		2	0	14	1	2	7	26				
48 — HOLLANDS	Total	312	18	1	45	1	15	22	102				32.69
	Regular		14	1	33	1	13	15	77	1	0	0	
	Advance		4	0	12	0	2	7	25				
49 — WHITEMUD RIDGE CHATEAU	Total	324	22	1	52	2	22	14	113				34.88
OTIALLAO	Regular		19	0	33	0	13	11	76	0	0	0	
TO WHITEMUR RIDGE W	Advance	450	3	1	19	2	9	3	37				00.40
50 – WHITEMUD RIDGE W	Total	456	17	1	50	0	39	32	139	0	٥	0	30.48
	Regular		14	0	37	0	25	28	104	0	0	0	
51 — MASSEY-MAGRATH	Advance Total	360	3 20	1 0	13 69	0	14 23	4 6	35 119				33.06
31 — MASSET-MAGRATH	Regular	300	20 17	0	53	1	20	3	94	0	0	0	33.00
	Advance		3	0	16	0	3	3	25	U	U	U	
52 – MAGRATH WEST	Total	382	20	1	64	0	17	12	114				29.84
oz minamin nzor	Regular	002	12	1	41	0	8	7	69	0	0	0	20.01
	Advance		8	0	23	0	9	5	45	ŭ	ŭ	ŭ	
53 – TEGLER-TORY	Total	539	25	0	90	2	33	48	198				36.73
	Regular		19	0	56	1	19	35	130	0	0	0	
	Advance		6	0	34	1	14	13	68				
54 - TOMLINSON	Total	398	11	0	29	6	23	36	105				26.38
	Regular		10	0	24	5	17	29	85	0	0	0	
	Advance		1	0	5	1	6	7	20				

Poll	Туре	Names on List	AN TIM GROVER	AS RENÉ MALENFANT	3 STEPHEN MANDEL	A WILLIAM MUNSEY	JO BOB TURNER	B DONNA WILSON	V	S	D	R	Voter Turnout (%)
55 – TANNER	Total	420	25	0	41	2	52	20	140				33.33
	Regular		16	0	30	2	39	20	107	0	0	0	
	Advance		9	0	11	0	13	0	33				
56 – TRELLE	Total	286	12	0	22	2	28	9	73				25.52
	Regular		12	0	19	2	26	9	68	0	0	0	
	Advance		0	0	3	0	2	0	5				
57 — HARKER-HUNTERS	Total	412	111	1	52	6	41	21	232				56.31
	Regular		87	0	46	6	33	19	191	1	0	0	
	Advance		24	1	6	0	8	2	41				
58 — HECTOR-HALIBURTON	Total	391	58	1	65	1	22	22	169				43.22
	Regular		53	1	50	0	22	19	145	0	0	0	
	Advance		5	0	15	1	0	3	24				
59 — HASWELL	Total	407	76	0	35	2	17	12	142				34.89
	Regular		67	0	28	2	12	7	116	0	0	0	
	Advance		9	0	7	0	5	5	26				
60 — HAGEN	Total	324	33	0	29	5	18	6	91				28.09
	Regular		24	0	26	3	14	5	72	0	0	0	
	Advance		9	0	3	2	4	1	19				
61 — HANNA	Total	317	30	0	18	0	23	12	83				26.18
	Regular		23	0	15	0	22	8	68	0	0	0	
	Advance		7	0	3	0	1	4	15				
62 – TOANE-TURVEY	Total	454	49	2	32	4	75	18	180				39.65
	Regular		34	2	25	1	62	12	136	1	0	0	
	Advance		15	0	7	3	13	6	44				
63 — TOMPKINS	Total	418	20	1	43	5	43	34	146				34.93
	Regular		16	1	32	5	29	27	110	0	0	0	
	Advance		4	0	11	0	14	7	36				
64 – TODD-TAYLOR	Total	447	21	1	50	1	34	32	139				31.10
	Regular		19	1	43	1	28	28	120	0	0	0	
	Advance		2	0	7	0	6	4	19				
65 – TERWILLEGAR GARDEN		425	14	2	125	4	35	36	216				51.53
	Regular		14	2	107	4	32	34	193	0	0	3	
	Advance		0	0	18	0	3	2	23				

Poll	Туре	Names on List	AN TIM GROVER	A RENÉ MALENFANT	3 STEPHEN MANDEL	A WILLIAM MUNSEY	JOB TURNER	E DONNA WILSON	V	S	D	R	Voter Turnout (%)
66 – MALONE	Total	374	15	0	46	1	18	9	89				23.80
	Regular		12	0	38	1	13	8	72	0	0	0	
	Advance		3	0	8	0	5	1	17				
67 — MARTELL	Total	340	26	0	52	0	21	10	109				32.06
	Regular		20	0	40	0	15	10	85	0	0	0	
	Advance		6	0	12	0	6	0	24				
68 — MCCLUNG-MACNEIL	Total	307	20	0	45	2	8	13	88				28.99
	Regular		14	0	34	1	6	10	65	0	0	1	
	Advance		6	0	11	1	2	3	23				
69 — MACNEIL-MCLAY	Total	396	21	1	77	1	36	13	149				37.63
	Regular		16	1	60	1	26	12	116	1	0	0	
70 711070000	Advance		5	0	17	0	10	1	33				0.5.00
70 — THOROGOOD	Total	486	20	1	102	0	24	26	173	•	•	•	35.60
	Regular		19	1	78	0	22	21	141	0	0	0	
71 TEDWILLEOAD TOWNE	Advance	014	1	0	24	0	2	5	32				25.00
71 — TERWILLEGAR-TOWNE CENTRE	Total	214	8	0	36	1	20	12	77 cc	٥	0	٥	35.98
	Regular Advance		7 1	0	28 8	0	19 1	12	66 11	0	0	0	
72 – TOWNE-TERWILLEGAR W	Total	186		1	16	1 2	13	0 7	46				24.73
/2 — IUWINE-IERWILLEGAR W	Regular	100	7 6	1	14	2	13	7	40	0	0	0	24.73
	Advance		1	0	2	0	1	0	42	U	U	U	
73 – TERWILLEGAR LINK	Total	271	24	2	31	0	12	20	89				32.84
70 TERMILLEGAR EIRIR	Regular	2/1	15	2	31	0	9	14	71	0	0	0	02.04
	Advance		9	0	0	0	3	6	18	J	Ü	Ü	
74 – TERWILLEGAR COMMON	Total	166	8	0	15	0	10	6	39				23.49
	Regular		6	0	15	0	8	6	35	0	0	0	
	Advance		2	0	0	0	2	0	4				
75 – STEVENS	Total	366	36	0	29	2	45	26	138				37.70
	Regular		31	0	20	2	34	20	107	1	0	0	
	Advance		5	0	9	0	11	6	31				
76 – SUTTER	Total	340	23	0	29	0	27	14	93				27.35
	Regular		22	0	27	0	24	14	87	0	0	0	
	Advance		1	0	2	0	3	0	6				

Poll	Туре	Names on List	AND TIM GROVER	AS RENÉ MALENFANT	3 STEPHEN MANDEL	A WILLIAM MUNSEY	JON BOB TURNER	E DONNA WILSON	V	S	D	R	Voter Turnout (%)
77 — TARASUN-AXXESS	Total	196	4	1	10	0	5	0	20				10.20
	Regular		3	1	8	0	5	0	17	0	0	0	
	Advance		1	0	2	0	0	0	3				
78 — SCHMID	Total	315	24	3	26	0	21	14	88				27.94
	Regular		16	3	20	0	18	10	67	0	0	0	
	Advance		8	0	6	0	3	4	21				
79 — STINSON	Total	332	25	0	19	3	27	30	104				31.33
	Regular		24	0	14	3	22	25	88	0	0	0	
OO OPENVED	Advance	000	1	0	5	0	5	5	16				01.05
80 – SPEAKER	Total	336	18	1	46	2	24	15	106	0	0	1	31.85
	Regular		14	1	40	2	20	9	86	0	0	1	
81 — STROM-SANDIN	Advance Total	433	4	0	6 65	0	4 13	6 19	20 113				26.33
01 — 21 KOINI-SHINDIIN	Regular	433	9	2	47	0	11	13	82	0	0	1	20.33
	Advance		5	0	18	0	2	6	31	U	U	1	
82 – MAYNARD	Total	463	28	0	109	2	21	19	179				38.66
OL MININALD	Regular	400	22	0	76	0	11	12	121	0	0	0	00.00
	Advance		6	0	33	2	10	7	58	Ü	Ü	Ů	
83 — MANN	Total	211	21	0	53	1	19	3	97				45.97
	Regular		11	0	45	1	14	3	74	0	0	0	
	Advance		10	0	8	0	5	0	23				
84 – RABBIT HILL MCLUHAN	Total	306	17	0	62	0	10	4	93				30.39
	Regular		12	0	51	0	7	4	74	0	0	0	
	Advance		5	0	11	0	3	0	19				
85 — SINGER	Total	222	9	1	29	0	20	9	68				30.63
	Regular		9	1	19	0	19	7	55	0	0	0	
	Advance		0	0	10	0	1	2	13				
86 – SHASKE	Total	375	16	0	35	0	25	16	92				24.53
	Regular		16	0	30	0	14	14	74	0	0	0	
	Advance		0	0	5	0	11	2	18				
87 — S TERWILLEGAR-STEIN	Total	304	18	0	18	3	16	17	72				23.68
	Regular		16	0	15	2	13	15	61	0	0	0	
	Advance		2	0	3	1	3	2	11				

Poll	Туре	Names on List	AN TIM GROVER	V RENÉ MALENFANT	STEPHEN MANDEL	A WILLIAM MUNSEY	A BOB TURNER	DONNA WILSON	V	S	D	R	Voter Turnout (%)
88 – SLOANE-SCOTT	Total	353	18	0	26	0	15	27	86				24.36
	Regular		18	0	17	0	15	20	70	0	0	0	
	Advance		0	0	9	0	0	7	16				
89 - SIMPSON	Total	491	43	2	47	2	19	20	133				27.09
	Regular		34	2	42	2	17	18	115	0	0	0	
	Advance		9	0	5	0	2	2	18				
90 – PARK PLACE E	Total	359	16	0	23	0	11	8	58				16.16
	Regular		8	0	20	0	9	6	43	0	0	0	
	Advance		8	0	3	0	2	2	15				
91 – PARK PLACE W	Total	212	5	1	10	1	9	9	35				16.51
	Regular		3	1	6	1	6	7	24	0	0	0	
	Advance		2	0	4	0	3	2	11				
92 — RABBIT HILL-MULLEN	Total	303	13	0	32	1	5	10	61				20.13
	Regular		10	0	23	1	5	10	49	0	0	0	
	Advance		3	0	9	0	0	0	12				
93 - ADVANCE*	Advance		4	1	7	0	4	2	18	0	0	0	
94 — MOBILE — LIFESTYLE OPTIONS	Mobile		3	0	51	11	26	4	95	0	0	3	
95 – SPECIAL	Special		29	1	75	0	30	19	154	2	16	0	
Total (Advance)			606	16	1,386	40	705	364	3,117				
Total (AII)		35,795	2,680	95	6,003	202	3,150	2,033	14,163	11	17	14	39.65
	٧	ote Count	%	19%	1%	42%	1%	22%	14%				

^{*}Denotes ballots cast by vote tabulator in which the polling subdivision was not specified on the ballot.

FINANCIAL SUMMARY

2014 By-Election Costs (4 By-Elections)		
Salaries and Wages	\$	6,167
Employer Contributions		15,013
Travel		13,444
Advertising		228,084
Freight and Postage		84,082
Rentals — Returning Officer's Office		41,579
Rentals — Polling Places		42,303
Telephones and Communications		2,212
Contract Services — Printing		118,804
Contract Services — Returning Officer's Office Staff		150,323
Contract Services — Polling Staff		279,863
Technology Services		69,400
Hosting		1,658
Election Materials and Supplies		49,311
TOTAL EXPENSES	\$ 1,	,102,243

RECOMMENDATIONS FOR AMENDMENTS TO THE *ELECTION ACT*

TEST OF NEW EQUIPMENT AND PROCEDURES

New legislation in force at the 2012 Provincial General Election allowed any elector to vote in the three days of Advance Polls. As a result, elector volumes increased by almost 200% in 2012. After the 2012 provincial general election, legislation was amended to include a fourth Advance Poll day. It is anticipated that there will be another significant increase of electors choosing the convenience and flexibility offered by the Advance Poll period at the next general election.

On July 3, 2014, the Chief Electoral Officer sought and received approval from the Standing Committee on Legislative Offices to test automated vote tabulators and voter assist terminals at the next by-election in compliance with section 4.1 of the *Election Act*.

Four by-elections were called on September 29, 2014. The equipment was successfully implemented during the Advance Polls.

On December 5, 2014 the Chief Electoral Officer met with the Standing Committee to request the use of automated vote tabulators and voter assist terminals in future elections, including the next provincial general election. The request was approved. Legislative amendments were also requested in order to implement the equipment at the next provincial general election.

The *By-Election Procedure for the Use of Vote Tabulators and Voter Assist Terminals* is posted on the Elections Alberta website and describes in detail the election procedures and equipment tested during the by-elections.

The following recommendations were provided by the Chief Electoral Officer to the Standing Committee on Legislative Offices on July 3, 2014 and discussed further on September 4, 2014. The Committee passed a motion on September 10, 2014 to transmit the recommendations to the Minister of Justice and Solicitor General for the preparation of amendments for introduction in the Assembly.

COMPREHENSIVE REVIEW OF FLECTORAL LEGISLATION

A comprehensive review of electoral legislation to commence within one year of the next provincial general election was recommended for the following reasons:

- Current legislation is very prescriptive, needs to be enabling and written in plain language that is easily understood and interpreted
- In order to modernize the electoral process and introduce best practices in electoral administration to Alberta, new procedures and equipment are necessary

 Elections Alberta has, as part of our mandate, the requirement to "embrace partnership opportunities and innovative ideas by adopting best practices and new technologies from the service, business and election communities"

Recommendations for legislative amendments to both the *Election Act* and the *Election Finances and Contributions Disclosure Act (EFCDA)* were provided for consideration prior to the next Provincial General Election. These changes will allow for some modernization of electoral administration, strengthen the integrity and accuracy of the Register of Electors and increase transparency. Recommendations for amendments under the EFCDA were published in the 2013 Annual Report of the Chief Electoral Officer. The following pages include only the recommendations put forth for the *Election Act*.

Election Act

#	Section	Current	Proposed	Rationale
1	4.1(1) (4)	The Chief Electoral Officer may only test new equipment or procedures at a by-election. If we do not have any by-elections prior to a general election, we are unable to introduce new equipment or procedures to the electoral process in Alberta (the last by-election in Alberta was the Calgary-Glenmore By-Election held on September 14, 2009)	Delete the words "at a by-election"	 The Chief Electoral Officer requires the legislative authority to test new equipment or procedures at any election or by-election in Alberta In order to modernize the electoral process and introduce best practices in electoral administration to Alberta new procedures and new equipment are necessary Elections Alberta has as part of our mandate the requirement to "embrace partnership opportunities and innovative ideas by adopting best practices and new technologies from the service, business and election communities
2	4.2(2)	The Chief Electoral Officer or the representative of the Chief Electoral Officer for the purpose of carrying out an inquiry or conducting an investigation may examine and make copies of books and documents relevant to the subject matter	Specify "books and documents" to include electronic records	 Records are now maintained and stored in electronic format by political parties, constituency associations and candidates in addition to the traditional manual books and documents format of years past The Chief Electoral Officer requires the authority in the legislation to access the records in whatever format they are stored or maintained
3	13(2)	The Chief Electoral Officer shall maintain a register of electors that may only contain identified information in the Act about electors	Amend the legislation to delete the word "may" and replace with "shall" for section 13(2) (a)(b)(d)(e)(f)	 In order to ensure the integrity and accuracy of the Register of Electors we require gender, citizenship and date of birth information to be provided by an elector who is to be added to the register Electors who do not provide the above information would not be added to the register of electors as their information could not be updated from other data sources The elector would be permitted to be added to the list of electors and vote This recommendation is consistent with legislation in several Canadian electoral jurisdictions

Election Act

#	Section	Current	Proposed	Rationale
4	16(c), 44	Electors are required to have been resident in Alberta for at least six months	Delete the requirement for a six month residency for electors	 This recommendation is consistent with best practices in elector qualification implemented in other electoral jurisdictions across Canada that eliminated the six month residency requirement Removing the six month residency requirement aids Elections Alberta in maintaining the accuracy and quality of the Register of Electors because updates to elector information received from trusted data suppliers can be integrated immediately upon receipt without need for a 6 month waiting period A person who is of the voting age, a Canadian citizen and resident of Alberta, who contributes to the economy and local community from the day they become a resident should be permitted to be listed as an elector and allowed to vote
5	49	An oath or affidavit required under this <i>Act</i> may be sworn before the returning officer or election clerk for the relevant electoral division	Add: 'Trainer' as the third person allowed to have an oath or affidavit sworn before them	As a result of the Supreme Court challenge in the last federal election, we are now training all provincial polling staff. This doubles the training requirement for Returning Officers necessitating the use of a trainer who will then be required to swear-in election officials
6	96(1)(1.1) 116(1)(a) 118(5)(4)	Voter assistance may be provided by the Deputy Returning Officer to a voter who is unable to vote in the usual manner due to a physical incapacity	Delete the word "incapacity" and replace with "disability" in all sub-sections	The CEO has received feedback from the City of Calgary Committee for the Disabled, the Premiers Council on the Status of Persons with Disabilities, the Alberta Disabilities Forum and the Alberta Committee of Citizens with Disabilities to support this change in wording
7	98(7)	Seals placed on the Advance Poll Ballot Box shall not be removed except on the Friday and Saturday of Advance Poll voting	Add "Thursday" to the list of Advance Poll days where the ballot box seal is to be opened	Legislation was amended to add Wednesday as an Advance Poll day but this sub-section was overlooked

Election Act

#	Section	Current	Proposed	Rationale
8	116(2)	An elector has from writ day to the close of polls on election day to make an application for a Special Ballot	Extend the period of application by electors to start on February 1st in the year in which by legislation the election is to be held and ending for electors requesting a mail out special ballot on the Wednesday Advance Polls commence	• These recommendations are consistent with best practices implemented by other electoral jurisdictions across Canada. There is only a 28 day election period. Applying for a Special Ballot starting on February 1st adds additional days for delivery of the special ballot package by mail and ending the mail out option before the Advance Polls recognizes there is no time left to mail the special ballot to the elector and have it returned to the Returning Office by polling day after it is delivered
9	118(5)(7)	The Returning Officer is required to retain the certificate envelope and enclosed ID of the Special ballot elector	• Add 118(5.1) if an elector has voted by special ballot in person at the returning office and shown their ID to the Returning Officer, there is no need to retain a copy of the identification provided; only record and identify what identification was provided on the certificate envelope	If an elector provides ID at the poll on Polling Day to get added to the list we do not make a copy of the ID provided but do record the type of ID provided by the elector. The same process should apply to a special ballot elector who shows ID and votes in person at the returning office
10	120(2)	The Returning Officer shall immediately after nomination day determine if mobile polls are necessary in treatment centres and supportive living facilities	Delete the words "immediately after nomination day	The Returning Officer needs more time to meet with officials of the facilities to arrange for mobile polls. Eliminating the waiting period gives the Returning Officer 10 more days to plan their mobile poll activities
11	135(1)	No person may display election advertising inside or on the outside of a building used for a polling place	• Expand the description to include "or within the boundary of the land immediately surrounding the building used as a polling place"	The rules to restrict election advertising around polling places will eliminate election sign pollution on the grounds around official election polling locations in Alberta
12	154	A person found guilty of a general offence is liable to a fine of not more than \$500	• Increase fine to not more than \$10,000	• Increasing the maximum fine will align with the general offences provision in the <i>EFCDA</i> (section 50)

Office of the Chief Electoral Officer - Elections Alberta Suite 100, 11510 Kingsway NW Edmonton, Alberta TSG 2Y5

Phone: 780-427-7191 Toll-free: 310-0000-780-427-7191 Website: www.elections.ab.ca Email: info@elections.ab.ca

